

SES Water

Developer Services Charging Arrangements 2022/23

Document revision history

Version	Changes made	Date
1	Annual review of published changing arrangements related to new development activities	1 February 2022

Contact us

Our network services team can be contacted on:

Website <u>seswater.co.uk/developers</u>

Email <u>developerservices@seswater.co.uk</u>

Phone 01737 772000

Monday to Thursday: 8:30am to 3:00pm

Twitter @SESWater Address SES Water

London Road, Redhill

RH1 1LJ

Table of contents

Table o	of conte	ntsiii
1.	Introdu	ction1
2.	Your o	ptions for New Connection Services5
3.	Our ch	arges development process 8
Part A	– Our C	harging Arrangements12
4.	Service	Connections
5.	New W	ater Mains21
6.	Water I	Main Diversion Charges30
7.	Charge	es applicable to Self-Lay Providers31
Part B	- Other	charges35
8.	Infrastr	ructure Charge35
9.	Enviro	nmental incentive39
10.	Maintai	ning the broad balance of charges40
Part C	- Practi	cal issues41
11.	Transit	ioning to the new charging arrangements in April 2022 41
Part D	– Apper	ndices42
Append	dix A	Definitions
Append	dix B	Summary of our 2022/23 charges 50
Append	dix C	Worked examples
Append	dix D	Statement of significant changes



1. Introduction

1.1. Welcome

Welcome to our Developer Services Charging Arrangements document for 2022/23. This document is aimed at:

- Homeowners and Housebuilders;
- Developers;
- Self-Lay Providers (SLPs); and
- New Appointees (NAVs).

Our Charging Arrangements document contains all of the information you need to:

- understand your options for New Connection Services;
- the costs associated with these services; as well as
- how to apply and request for a quote.

Additional supporting materials can be found on our Developers webpage: https://seswater.co.uk/developers.

In this document we describe the charges and our approach to calculating them for the provision of New Connection Services that will apply from 1 April 2022 to 31 March 2023.

Our Charging Arrangements should be read in conjunction with the following our Board Assurance Statement published on our <u>website</u>.

1.2. How do I use this document?

We have structured this document to facilitate the navigation between various sections of the document.

Each item on the Contents page is a clickable link that brings you straight to the section of the document you click on.

We have also included clickable links within the document where we refer the reader to other sections of the document – this is to reduce the amount of repetition and to facilitate usability of the document. References to specific figures or tables within the document are also clickable links. For ease of reference, clickable links are underlined, in bold font and highlighted in **teal**.

References to external documents are also <u>clickable links</u> and are in blue font and underlined.

If you are already familiar with our new connections services and are mainly interested in our list of charges, please see **Appendix B** for a summary of our fixed charges for 2022/23.

For more information on:



- How we calculate our charges, see Sections 4.2 and 5.2.
- Our ancillary charges, see Sections <u>4.3</u> and <u>5.3</u>.
- Our Traffic Management Fees, see Sections 4.5 and 5.5.
- Our Service Connection charges see Section 4.3.
- Our Requisition Charges for new Water Mains, see Section 5.3.
- Our charges for self-lay development, see Section 7.3.
- Our Infrastructure Charge see Section 8.
- Our environmental incentive, see Section 9
- Our Income Offset, see Section <u>10</u>.
- Our transitioning arrangements are explained in Section <u>11</u>.
- We have captured our worked examples representing the package of costs for different types of New Connection Services in <u>Appendix C</u>.
- Our Statement of Significant Changes is presented in <u>Appendix D</u>.

1.3. What has changed?

We are committed to engaging with our customers on an ongoing basis and making improvements to the way we work and communicate with them. Our Charging Arrangements document is therefore an important medium of communication with our customers with regards to New Connection Services.

Over the past few years, we have made a number of improvements in the way we calculate and present our charges. We have built on previous improvements and have revisited our approach again this year. As a result, the key changes applicable from 1 April 2022 are presented in the box below.

Key changes applicable from 1 April 2022

- We have made two changes to our ancillary charges: 1) We have brought in-house some of the roles that used to be outsourced to our contractor. This has resulted in lower ancillary charges. 2) We have split out the cost of our overheads from our Service Connection charges and have captured this cost as an Administration Fee per connection. This was done to increase transparency for our customers; it does not result in additional costs for our customers, it is simply a different way of charging for our overheads. Our ancillary charges are presented in Sections 4.3 and 5.3.
- We have reviewed our Service Connection charges and Requisition Charges for new Water
 Mains to further improve cost-reflectivity based on our experience using the 2021/22 Charging
 Arrangements.¹ This, in combination with the input price increases from our contractor and a

¹ Significant changes were made in the 2021/22 Charging Arrangements to simplify the way in which we present our charges.

SES Water

Developer Services Charging Arrangements 2022/23



larger cost base for overheads within SES Water², has resulted in an increase in some of our charges. Our Statement of Significant Changes is presented in **Appendix D**.

- We have amended the way we calculate the Infrastructure Charge following Ofwat's clarification on the five-year rolling period.³ Our Infrastructure Charge approach is presented in Section 8.
- We have used the same methodology as in 2021/22 to calculate our Income Offset for 2022/23. Due to the underlying assumptions driving the Income Offset calculation, the 2022/23 Income Offset is lower compared to 2021/22. This lower Income Offset is a step towards gradually reducing the Income Offset over the next few years. We intend to follow a glide path towards an Income Offset of zero by 2025 to minimise impact on customer bills. Our Income Offset approach is presented in Section 10.
- We have aligned as much as possible our terminology to Ofwat's latest glossary for Developer Services, as published in its Common Terms and Worked Examples - English New Connection Rules Effective from April 2022. Our full list of definitions is presented in Appendix A.

We believe that these additional changes result in our charges being more transparent and cost-reflective. Our Statement of Significant Changes present the impact of these changes on customer bills for typical developments.

January 2022

² To further improve cost-reflectivity, we have included greater overheads costs into DS, reflecting more accurately within SES Water the services that are provided to support DS activities, including improvements to customer experience. Note that we have not changed our methodology to allocate overheads to our various DS charges.

³ https://www.ofwat.gov.uk/consultation/consultation-on-updating-ofwats-charging-rules/



1.4. We want to hear your views

We are committed to engaging with our customers on an ongoing basis. We welcome your views on our Charging Arrangements at any point in time throughout the Charging Year.

We consulted with stakeholders in December 2021 for a period of three weeks. We invited stakeholders to provide their view and feedback on:

- How our charges are calculated;
- How our charges are presented; and
- Our proposed transitional arrangements.

Unfortunately, no responses were received during this time. We will continue to engage with our stakeholders during the Charging Year to gather their feedback and views on our charges and Developer Services processes.

We keep a log of all the feedback we receive, either through formal consultations or spontaneous feedback we receive during the year. Depending on the type of feedback we receive, we might be able to take prompt action in addressing it while other feedback may be addressed in the following iteration of our Developer Services charges.

We will update these Charging Arrangements at least once a year and welcome any feedback at any point so that we can reflect on it in future updates and improve our service to you.

If you would like to register an interest to take part in our next consultation(s), please contact us at developerservices@seswater.co.uk.



2. Your options for New Connection Services

The vast majority of new properties built require a connection to the water network.

We encourage our applicants to consider all potential delivery options available to developers. We want you to be able to choose the option that best suits your needs and timescales when you are planning your development.

Developers do have a choice of who provides the majority of New Connection Services for their development and also who owns and operates the new network once it has been constructed.

The services where customers have a choice over who provides the new infrastructure are known as "contestable". To protect our network and our customers, some work is described as "non-contestable", these can only be undertaken by us, such as those linked to application and administration processes or security of water supply and water quality.

The choices of providers available to you are:

- An Accredited Self-Lay Provider (SLP);
- A New Appointment and Variation (NAV); or
- SES Water.

If you choose an SLP to provide your New Connection Services, some aspects of your New Connection Services will still be carried out by us as the owner and operator of the water network.

2.1. Choosing your provider

Option 1: Choosing an Accredited Self-Lay Provider (SLP)

A developer can contract with an Accredited Third Party, such as an SLP to undertake the work on their behalf.

SLPs are accredited to the Water Industry Regulation Scheme (WIRS), administered by Lloyd's Register on behalf of the water industry in England and Wales, meaning that they:

- Have demonstrated they can carry out the water connection work to the same technical, quality and safety standards as a water company would.
- Give you the same end result as if we did the entire job, as we adopt the new Water Mains and/or Service Connections afterwards.
- Are subject to regular reviews and site visits by Lloyd's Register to check the ongoing quality of their work.

An SLP would undertake the installation of site-specific mains and Service Connections but SES Water will carry out any off-site work required. The developer will still be required to go through SES's application process and will still be required to pay SES Water an Infrastructure Charge and benefit from the Income Offset. A developer may prefer to use an SLP as it may provide multi-utility services and additional flexibility to suit the developer's needs.



Once the SLP has built the New Connection Services assets, the assets are then transferred to SES; this is known as asset adoption (refer to the <u>Code for Adoption Agreements</u> for more information).

You can find SLPs to contact on the <u>Lloyd's Register</u>. This is a national list, from which you can select providers who are active in our region.

Option 2: New Appointment and Variation (NAV)

A developer can choose a licensed NAV to provide New Connection Services and/or take ownership of the new water (and wastewater) connection infrastructure provided for a new development. NAVs are appointed by Ofwat and replace the regional water company. It is for the developer to choose whether to use a NAV or the regional water company to supply services for new sites, according to certain legal criteria.

For further guidance, please see Ofwat's website.

Option 3 SES Water

A developer may ask us, as the local water company, to undertake the work. We would work directly with the developer to discuss the requirements and timing of the works.

The developer would pay all costs associated with site-specific mains and Service Connections to be installed directly to us as well as any additional off-site work required.

2.2. Aspects of your development can be carried out by an SLP

An SLP will be able to provide site-specific connection services such as laying new Water Mains on the property site and the physical connection of a property to new mains laid. These services are known as "contestable".

A small proportion of the work for connection services can only be carried out by us – this is known as "non-constable work". Network reinforcement and connections to the live main are two examples of work that can only be carried out by SES.

<u>Figure 2.1</u> below provides a simplified example of a new connection and indicates which element of the development is contestable and which is non-contestable.



Meter
ST Stop tap
C Contestable
NC Non-contestable

NC Non-contestable

NC Site boundary Existing strategic assets Not covered Existing network
Connecting main by new aw water aqueducts, balancing tanks, other raw wa distribution structures and booster pumping stations connection Dams and impounding reservoirs charges Intake and source pumping stations ection to live main (mainly Piece-ups to the live main Network reinforcement costs paid for by developers through the Infrastructure Charge (non-contestable) Connection charges paid by developer. Site-specific works (excluding physical connection) (contestable, except connection to live main which is mainly non-contestable) Source: Water UK

Figure 2.1: Contestable and non-contestable elements of a new Service Connections

Areas of costs are split into three categories:

- Site-specific (Contestable Work): works undertaken within the dark green shaded
 areas and brown with white dots. Costs of the Water Mains installed for these works
 are recovered from developers. Site-specific refers to work on, or the provision of,
 water structures or facilities located on a development up to a point on the existing
 network where the new development is connected to the live water main on our
 existing network.
- Network reinforcement works (Non-contestable Work): works undertaken within the light green area. The costs of these works are recovered by means of Infrastructure Charges payable by developers.
- Resources and treatment: works undertaken in the pink area. These are funded through water charges to customers and are not recovered through new Connection Charges.

Table 2.1 below provides a summary of key Non-contestable Work and Contestable Work:



Table 2.1: Description of Non-contestable Work and Contestable Work

Options	Charges	Description
Non-contestable	Application Fee	 Cost of processing an application and providing a quote, tiered and non-refundable.
	On-site design checkingOff-site design	 Cost of reviewing the on-site design of a development for new Service Connections or new Water Mains made by an Accredited Third Party such as an SLP. Cost of designing off-site connections.
	Infrastructure Charge	 A cost per new connection to cover the costs of reinforcing the network as a result of new connections – discounted through the Income Offset. Further discounted where selected water efficiency products are used (see Section 9 for the details).
	Connection to the live main	Cost of connecting the new site-specific Water Mains to the existing live water main.
	Water Main diversions	Cost of moving an existing water main.
Contestable	 Requisition Charges for new Water Mains 	 The cost of laying new Water Mains on a site- specific new development (<63mm diameter).
	Service Connections	 Cost of joining the Service Pipe of new properties to the site-specific new Water Main (<63mm diameter).
	• Design	 Cost of designing the connection services on a new development site.

Throughout this document, we have also identified whether each charge is Contestable or Non-contestable by using C and NC in superscript (e.g. Application Fee^{NC}, Design^C) next to each type of charge.

3. Our charges development process

Every year, we follow a rigorous process to review and update our Developer Services charges. This section describes the rules and principles we follow when developing our charges and how we test our charging arrangements to ensure they are cost-reflective, fair and transparent.

3.1. The rules and principles our charges are based on

Our Developer Services Charging Arrangements ("Charging Arrangements") are produced in accordance with the <u>Charging Rules for New Connection Services (English Undertakers)</u> ("English New Connection Rules") effective from April 2022 and complies with Ofwat <u>IN 21/04</u> Expectations, assurance and information requirements for water company charges for 2022-23.

SES Water

Developer Services Charging Arrangements 2022/23



The charges contained in this document uphold the general charging principles, as outlined in the English New Connection Rules. These are:

- fairness and affordability;
- environmental protection;
- stability and predictability;
- transparency and customer-focused service; and
- costs of the relevant service.

Below is the list of additional documents we took into consideration when producing our 2022/23 Charging Arrangements:

- IN 21/04 Expectations, assurance and information requirements for water company charges for 2022-23https://www.ofwat.gov.uk/wp-content/uploads/2021/10/21-10-26-Information-notice-charging-information-requirements-Final.pdf
- SIA Partners Connection Charges Analysis
- SES Water Charges consultation 2023/23
- <u>SES Water: Design and construction specification for SES Water</u> (including our annual contestability summary)
- Common Terms and Worked Examples English New Connection Rules Effective from April 2022; and
- other Ofwat consultations on New Connection Services.

3.2. The development process we follow

We engage with stakeholders and consider their views carefully

SES Water is committed to working in an open, collaborative and transparent way when seeking to make improvements within our offering to all customer types. We try to engage with Developer Customers and stakeholders on our emerging thinking and proposed changes to the Charging Arrangements for connecting new properties to the water network, prior to implementing any changes.

As part of our annual process to update our Developer Services Charging Arrangements for 2022/23, we published a stakeholder consultation for a period of three weeks. Our consultation officially closed on 17 December but remained opened for stakeholders to submit their views until mid-January as no responses were submitted in December. An online survey was created to consult with Developer Customers on each area of the charging document. The purpose of the consultation was to seek feedback to help shape updates to our Charging Arrangements for New Connection Services

Developer Customers and stakeholders have a direct role to play in our proposed approach and service offerings. We recognise they should be involved in informed discussions and collaborative working with the ultimate aim of gaining practical support to enable us to meet the demands in growth. We anticipate engaging with these stakeholders regularly over 2022/23.

We competitively procure contractors

SES Water

Developer Services Charging Arrangements 2022/23



Our charges for Developer Services are largely based on the rates of our competitively procured contractors that undertake the work on our behalf. Our procurement strategy and process was formed following a collaborative exercise with two other water only companies to share best practice to gain an understanding of various delivery models.

Based on our learnings, we developed our own procurement strategy and developed the structure of our schedule of rates following the NEC3 Term Service form of contract that is fully compliant with EU procurement rules. This is approach is widely used within the water industry.

At high-level, our procurement process follows these steps:

- Utilising the Achilles UVDB platform at the core, we establish a shortlist of suitable service delivery organisations to go forward with the competitive tendering exercise.
- Suitable service delivery organisations pre-qualify and then submit their full tender.
- SES Water selection criteria are set up to review commercial scenarios for service delivery; as part of this criteria SES Water benchmarks each tender's commercial scenarios. The selection criteria also include a qualitative assessment of the tender as well as a workshop and series of presentations to an SES Water technical Panel and independent commercial/contractual consultants overseeing the process.
- Based on the selection criteria, performance of tenderers and final negotiations, the final Infrastructure Term Service Contract (ITSC) is awarded.

Our ITSC is set for five years and is subject to annual price increases following the Building Cost Information Services (BCIS) indices and subject to annual negotiation for a percentage discount in recognition of efficient working practices being established. This approach allows us to scrutinise any price increases to ensure they reflect true costs

Our long-term contract will come to an end during the course of 2022. Consequently, we will go out to tender to appoint a new contractor. There is some uncertainty with regards to the rates we will be able to secure under the new contract. We may need to consult again on our charges and re-issue our Charging Arrangements for the second half of Charging Year 2022/23.

We review applicable guidance ahead of updating our charges

Throughout the year we follow Ofwat's Developer Services consultations to ensure we understand Ofwat's latest thinking. We also look for any changes in the English New Connection Rules to understand whether requirements have changed from the previous year. Furthermore, we take into account ad-hoc Ofwat guidance or industry/company communications.

We review and update our charges on an annual basis

On an annual basis, we review the way we calculate and structure our charges to assess cost-reflectivity using our audited model that calculates all of our charges, including the Infrastructure Charge and the Income Offset. Where Ofwat's policy has changed or been clarified, or where we receive clear feedback through our stakeholder consultation process, we revisit our methodologies and cost allocations and update our model before populating it



with latest data to ensure our charges remain fair, relevant and in line with the industry expectations.

As described above, we may need to update our charges during the 2022/23 Charging Year to reflect our updated contractor rates.

We review our internal costs to ensure we remain competitive

We only allocate internal costs to Developer Services where these costs relate to the delivery of work for new Developments. For example, if an employee spends 50% of their time on Developer Services and the other 50% on our own network operations, only 50% would be apportioned to Developer Services. This ensures that our charges reflect the true cost of SES Water operating the Developer Services business. We allocate our internal costs associated with Developer Services into different categories (ancillary charges, Service Connection charges and Requisition Charges for new Water Mains) to ensure costs are recovered fairly and efficiently through our New Connection Services charges. We have also brought in-house some aspects of the work that were completed by our contractor in the past. This has resulted in cost efficiencies that are passed through to our customers via lower charges, e.g. ancillary charges.

We review whether our charging structure facilitates competition

We have considered the way our charges are structured and have decided to maintain the same approach as for the 2021/22 Charging Arrangements. However, we have captured some further refinements, as described in <u>Section 1.3</u>, following feedback from SLPs and other stakeholders received throughout the year.

We offer a discount on our Infrastructure Charge to maintain the broad balance of charges

Our fixed Income Offset is offered to every single new connection as a discount onto the Infrastructure Charge payable. This is to ensure the broad balance of charges between the contributions to costs by developers and other customers is maintained over time. We also offer a discount on the Infrastructure Charge as part of our environmental incentive. See Sections 9 & 10 for more details.



PART A - OUR CHARGING ARRANGEMENTS

A Connection Charge consists of four main components, as per the figure below:

Figure 3.1: Components of a new connections services charge



To find out more about:

- Ancillary charges (i.e., application and Design Fees, re-quote fees, etc.), see
 <u>Section 4.3</u> for Service Connections and <u>Section 5.3</u> for Requisition Charges for new Water Mains.
- Sub-components New Connection Services charge, see <u>Section 4.3</u> for Service Connections and <u>Section 5.3</u> for new Water Mains.
- The Infrastructure Charge, see Section 8.
- The Income Offset, see Section 10.

4. Service Connections

4.1. Introduction

A water Service Connection generally involves a connection to a water main, laying a Communication pipe to the boundary of the connecting property and the installation of a boundary box with a stop-valve and a meter. New Service Connections typically of 25/32/50mm external diameter are Contestable; this means that a developer can request SES Water or an SLP to undertake the work. However, connections of 63mm are Noncontestable; this means only SES Water can undertake the work.



Charging Arrangements 2022/23 Figure 4.1: Service Connection

Water main Service pipe External Street Internal stop tap boundary stop tap ROAD Our pipework Your pipework and fittings Your supply pipe

To understand how much a new Service Connection might cost, you will need to know the basic parameters of your Developments:

- the length of your Service Connection;
- the type of ground and surface type around your Development; and
- the point where your connection will connect to the existing water network.

How to use the charges set out in this document

A developer can calculate the charges for Service Connections required for its Development using the information contained in **Sections 4.3**, **4.4** and **4.5** below. The fixed charges are based on typical Developments. However, if your Development has additional complexities bespoke charges may apply.

Figure 4.2: Components of a new services connections charge



Special circumstances where bespoke charges apply are captured in <u>Table 5.8</u> (<u>section 0</u>) and include:

- Working near water courses, bridges or other structures;
- Specialist road surfaces;
- Hazardous contaminated land:
- Land with environmental hazards such as protected species or removal of invasive flora or fauna:



Etc.

Section 4.6 describes how you can apply and request for a quote for your Development.

4.2. How we calculate our Service Connections charges

Our Service Connections charges are based on the costs incurred to connect your property or Development to the water network. They are based on four components:

- Ancillary charges comprise the Application Fee, the Administration Fee and the
 Design Fee, and where applicable, fees for a re-quote, an additional regulations
 inspection, an additional site visit and an unplanned phased connection works. See
 Section 4.3 for the details.
- A fixed charge for any additional metre of pipe to be laid. Any additional length of
 pipe to be laid and surface to be reinstated is charged per metre. See <u>Section 4.4</u> for
 the details.
- A fixed charge for the connection of your property to the main and related pipework, including the costs of a meter device and pipe works and reinstatement for the first two metres. The fixed charges differ depending on the type of ground (contaminated or non-contaminated), the surface type and the size of the connection and pipework to be laid. The fixed charge also includes one site visit and a regulations inspection. See Section 4.4 for the details.
- Traffic Management Fees are the costs associated with managing the road traffic in order to access your site to connect your property or Development. Standard traffic management measures such as a bus stop suspension, pedestrian crossing suspension, a parking bay suspension and permit charges are included in the fixed charge for the connection as an uplift. Any additional (non-standard) traffic management (such as 3- or 4- way lights, roads with a >40mph speed limit, or full road closure) that may be required to access your site would be charged for separately. See Section 4.5 for the details.

At a high-level, the activities involved in each of these cost components include:

Table 4.1: High-level activities and costs for the provision of a new Service Connection

Service Connection component	Activities	Costs	Cost drivers
1. Ancillary charges	 Issuance and review of application form submitted by the developer Network study and site survey Design Issuance of quotation Overheads	LabourMaterials	Hourly staff costs for processing applications and completing administrative work related to New Connection Services
	 Receival of payment Schedule of installation and issuance of work to contractor 	• Labour	 Hourly staff costs for administrative work



Service Connection component	Activities	Costs	Cost drivers
	Creation of account, updating recordsQuality audit		related to new connection service
2. Fixed charge for any additional metre of pipe laid 3. Fixed charge for the connection	Excavation of the ground where the connection will be made Connection of the new asset to the water main Reinstatement of the ground where the connection was made Removal and disposal of any materials/waste from our work Regulations inspection and testing of the new asset	LabourMaterialsPlant and equipmentContractors	 Contractually negotiated rates with our contractor Negotiated rates are packaged to form a schedule of fixed charges for our customers for typical Services
4. Traffic Management Fees	Traffic management required to access your property or the Development safely	LabourMaterialsPlant and equipmentContractors	 Third party charges for Temporary Traffic Orders (road closures) Permit charges Lane Rental

4.3. Ancillary charges

Our fixed ancillary charges are presented in **Table 4.2**.

Table 4.2: Our fixed ancillary charges

Service Connections	What the charge covers	Unit	Fee (£)
Application Fee ^{NC}	Issue and review application form, and issue quotation	per application	48
Administration Fee ^C	Receival of payment, schedule of installation and issuance of work to contractor, creation of account, updating records, quality audit	lation and issuance of work ntractor, creation of account,	
Design Fee ^C	Undertake network study and site	1-20 connections	30
survey		>20 connections	51
Re-quote fee ^{NC}	Costs of updating the network study, recalculating and re-issuing your quote	Flat fee	32
Demobilizing and remobilizing ^C	Costs associated with demobilizing and remobilizing equipment to carry out our work	Per phase	379



Service Connections	What the charge covers	Unit	Fee (£)
Phase connections ^C	Costs associated with undertaking work in different phases	per phase	412
Trial hole ^C	Cost associated with exploratory excavation to identify the location of apparatus prior to works commencing	per hole	315
Additional site visit ^C	Where an additional site visit is required due to, e.g. changes required to the design	per meeting	99
Additional regulations inspection ^C abortive visit fee ^C	Where an additional regulations inspection is required or where the customer cancels the inspection	per inspection	65
C = Contestable $NC = N$	Ion-contestable All charges	are exclusive of VAT	

For example, if a developer submits an application for 15 properties, the resulting Application Fee will be £48, the Administration Fee will be £2,550 and the Design Fee £30. If a developer submits and application for 25 properties, the resulting Application Fee will be £48, the Administration Fee will be £4,250 and the Design Fee £51.

Our fixed Service Connections charges for 25mm diameter and 32/50mm diameter already include the cost of meter devices. A 63mm Service Connection is usually required for the bulk supply of blocks of flats. Where this is needed, the number of meters is determined by the number of flats in the block.

Where additional meter devices are required our fixed charges for the supply of water meter devices are presented in <u>Table 4.3</u> below.

For example,

Table 4.3: Our fixed charges for the supply of water meter devices

Meter type	Unit	Fee (£)
15mm AMR meter ^{NC}	£/meter	61
15mm external boundary meter ^{NC}	£/meter	20
20/25mm AMR meter ^{NC}	£/meter	74
40mm AMR meter ^{NC}	£/meter	160
50mm external boundary meter ^{NC}	£/meter	85

C = Contestable NC = Non-contestable All charges are exclusive of VAT

4.4. Our Service Connections charges

Our fixed charges for Service Connections are presented in the table below:

Page 17



Table 4.4: Our fixed charges for Service Connections

Type of pipe	Surface type	Unit	Charge Diameter: 25mm ^C	Charge Diameter: 32/ 50mm ^c	Charge Diameter: 63mm ^{NC}
PE pipe (Barrier	Excavation by Others	£/connection	372	884	3,342
Pipe not needed)	Unmade Ground	£/connection	383	896	3,342
	Highway verge	£/connection	523	1,036	3,413
	Flexible surface (footpath/ road/ carriageway)	£/connection	772	966	4,159
	Rigid surface/ carriageway	£/connection	927	1,439	4,422
PE Barrier	Excavation by Others	£/connection	512	1,025	3,342
Pipe	Unmade Ground	£/connection	524	1,037	3,342
	Highway verge		658	1,171	3,413
	Flexible surface (footpath/ road/ carriageway)	£/connection	907	1,104	4,159
	Rigid surface/ carriageway	£/connection	1,062	1,574	4,422
PE Pipe (cost	Excavation by Others	£/metre	43	43	56
over 2 metres)	Unmade Ground	£/metre	55	55	63
	Highway verge	£/metre	56	56	65
	Flexible surface (footpath/ road/ carriageway)	£/metre	94	94	108
	Rigid surface/ carriageway	£/metre	137	137	146
PE Barrier	Excavation by Others	£/metre	47	47	81
Pipe (cost over 2	Unmade Ground	£/metre	59	59	89
metres)	Highway verge	£/metre	60	60	90
	Flexible surface (footpath/ road/ carriageway)	£/metre	98	98	133



Type of pipe	Surface type	Unit	Charge Diameter: 25mm ^c	Charge Diameter: 32/ 50mm ^c	Charge Diameter: 63mm ^{NC}
	Rigid surface/ carriageway	£/metre	141	141	171

C = Contestable

NC = *Non-contestable*

All charges are exclusive of VAT

4.5. Traffic management

To provide you with new Service Connections, we usually need to work in a footpath, road or carriageway. Consequently, traffic management is required for us to undertake the work safely and efficiently with as minimal disruption as possible to roads users.

The diagram below provides an illustrative example of the type of traffic management measures are needed.

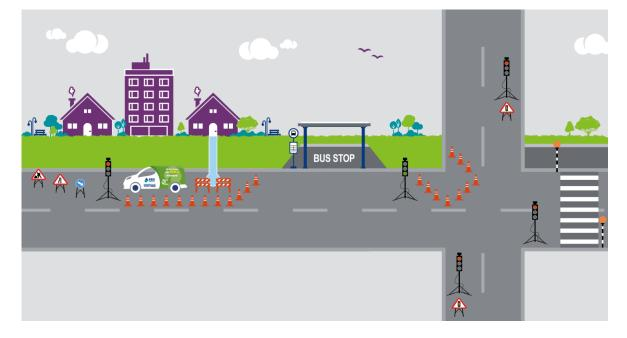


Figure 4.3: Illustrative example of traffic management measures

All traffic management outside of the Development site is subject to planning and coordination with the local highways authority in accordance with the New Roads and Streetworks Act 1991, as amended by the Traffic Management Act 2004.

We operate within seven local highway authorities and each authority has its own set of traffic management charges. Highway Authorities that control the road network in our area are:

- Transport for London;
- London Borough of Merton;
- Croydon Council;
- London Borough of Sutton;



- Surrey County Council;
- · Kent Highways; and
- West Sussex County Council.

Our fixed charges for new Service Connections include standard traffic management measures. These can be:

Table 4.5: Standard traffic management measures included in our fixed charges

Standard traffic management measures
Bus stop suspension
Traffic light suspension
Pedestrian crossing suspension
Parking bay suspension
Permit charge (varies on region/road) per request for access
Charge for manual operation (per day)
-

However, additional charges may need to be levied depending on the type of traffic management measure required to access your property or Development. These charges are third party charges for major traffic light suspensions, full road closure and lane rental where applicable by Transport for London (TfL) and Surrey County Council.

Surrey County Council, Kent County Council and TfL introduced a lane rental scheme in 2021. The lane rental scheme applies to streets with a designation of "protected" or "traffic sensitive" on 7.5% of the road network.

The table below provides indicative (non-standard) Traffic Management Fees.



Table 4.6: Indicative (non-standard) Traffic Management Fees (excluded from our fixed charges)

Traffic management measure	Unit	Charge
Full road closure	£/day	2,500
Three way traffic lights (per week)	£/week	596
Four way traffic lights (per week)	£/week	666
Set out ¾ way lights	£/day	293
Lane rental	£/day	2,500
Diversion ⁴	£/day	75

All charges are exclusive of VAT

We will work with you to ensure these costs can be minimised, where possible, by assessing the most cost-effective way of undertaking the work whilst meeting your requirements and timescales for connecting your property or Development.

4.6. How to apply and request a quote for a Service Connection

If you are looking to apply for a new connection to a property or piece of land that does not currently have a water connection this can be submitted online via our connection portal.

If you are looking to upgrade an existing water connection at a property, an application form must be submitted online via our upgrade of supply tool.

Once submitted we will reply by email with a document attached named 'application acknowledgement'. This document details our initial Application Fee along with any further documentation we require to proceed with the application.

Once the Application Fee has been paid and any further information requested has been provided, a survey and quote will be completed within 28 days.

Application and Design Fees are required up front of any service provision.

The quotation cost is for the connection of the supply pipework to our network and the metering of that connection. Costs for any new Water Main (Requisition Charges) that might apply will be covered by a separate estimate.

Any quotation issued by us will be valid for 90 days.

Additional costs shall be levied for any unplanned phasing of the works, repeat samples and testing, or any unintended restriction of access for the agreed works to be undertaken.

The full cost of the quoted work for connections must be paid prior to works commencing onsite.

⁴ Although this is a lower value traffic management measure, diversions are needed when full road closures are required, as such diversions are captured as a non-standard traffic management fee.



5. New Water Mains

5.1. Introduction

If there is not an existing water main near the new properties, the developer will need a new water main built; this process is called a requisition. The costs of requisition consist of the infrastructure built to serve a property or Development from the existing network to, and on, the Development site. The developer is required to pay for the full cost of the new main. The main can be built by SES Water or alternatively be built by a suitably qualified developer, SLP or NAV for pipes with a diameter of less than 63mm. Water Mains for connections of 63mm or larger are Non-contestable and can only be carried out by us.⁵

To understand how much new Water Mains might cost, you will need to know the basic parameters of your Developments:

- the sizing of the pipework required;
- the type of ground and surface type around your Development; and
- the point where your new Water Mains will connect to the existing water network.

The **size of a residential Development** to be connected will define the pipe diameter required for your new Water Mains. <u>Table 5.1</u> below provides indicative typical pipe sizing for new Water Mains.

Table 5.1: Indicative typical pipe sizing for new Water Mains

Pipe diameter	Typical number of properties supplied
63mm	Up to 50 flats or up to 20 typical houses
90mm	Up to 100 flats or 40 typical houses
125mm	Up to 230 flats or 95 typical houses
180mm	Up to 700 flats or up to 300 typical houses
250mm	Up to 1,500 flats or up to 700 typical houses
355mm	Up to 4,500 flats or up to 2,600 typical houses

How to use the charges set out in this document

A developer can calculate the Requisition Charges for new Water Mains using the information contained in <u>Sections 5.3</u>, <u>5.4</u> and <u>5.5</u> below. The fixed charges are based on typical Developments. However, if your Development has additional complexities bespoke charges may apply – please refer to <u>Section 0</u> for more information on special circumstances for new Water Mains.

⁵ Please refer to the Code for Adoption Agreements for more information: https://www.ofwat.gov.uk/wp-content/uploads/2018/08/December-2020-Code-for-adoption-agreements-for-water-and-sewerage-companies-operating-wholly-or-mainly-in-England.pdf



Figure 5.1: Components of a Requisition Charge for new Water Mains



<u>Section 5.7</u> describes how you can apply and request for quote for your Development.

5.2. How we calculate our Requisition Charges for new Water Mains

Our Requisition Charges for new Water Mains are based on the costs incurred to build the infrastructure to serve a new property or Development from the existing network to, and on, the Development site. They are based on four components:

- Ancillary charges comprise the Application Fee and the Design Fee, and where
 applicable, fees for a re-quote, an additional regulations inspection, an additional site
 visit and a phased connection works. See <u>Section 5.3</u> for the details.
- A fixed charge for each metre of pipe to be laid. Any length of pipe required for your connection is charged on a per metre basis. See <u>Section 5.4</u> for the details.
- A fixed charge for the connection of the new Water Mains to the existing network including the costs for the required valves, hydrants, bends and the reinstatement at the point of connection. The fixed charges differ depending on the type of ground (contaminated or non-contaminated), the surface type and the size of the connection and pipework to be laid. The fixed charge for the connection also includes the costs for chlorination and flushing/testing as well as one site visit and one water regulations inspection visit. See Section 5.4 for the details.
- Traffic Management Fees are the costs associated with managing the road traffic in
 order to access your site to lay new Water Mains and connect your property or
 Development. Any non-standard traffic management that may be required to access
 your site is charged for separately. See <u>Section 5.5</u> for the details.

At high-level the activities involved in each of these components include:

Table 5.2: High-level activities and costs for the provision of a new water main

Service Connection component	Activities	Costs	Cost drivers
1. Ancillary charges	 Issuance and review of application form submitted by the developer Network study and site survey Design Issuance of quotation 	LabourMaterials	Hourly staff costs for processing applications and completing administrative work related to New Connection Services



Service Connection component	Activities	Costs	Cost drivers
2. Fixed charge for each metre of pipe laid	 Infrastructure Excavation of the ground where the mains will be laid and connected to the existing 	LabourMaterialsPlant and	Contractually negotiated rates with our contractor
3. Fixed charge for the new mains connection	network Construction of the new assets Connection of the new asset to the water main Reinstatement of the ground where the new Water Mains and connection were made; Removal and disposal of any materials/waste from our work Regulations inspection and	equipment • Contractors	Negotiated rates are packaged to form a schedule of fixed charges for our customers for typical Services Connections and new Water Mains
	testing of the new asset Overheads Receival of payment Schedule of installation and issuance of work to contractor Creation of account, updating records Quality audit	• Labour	 Hourly staff costs for administrative work related to New Connection Services
4. Traffic Management Fees	Traffic management required to access your property or the Development safely	LabourMaterialsPlant and equipmentContractors	 Third party charges for Temporary Traffic Orders (road closures) Permit charges Lane Rental

5.3. Ancillary charges

Our fixed ancillary charges for new Water Mains are presented in **Table 5.3**.

Table 5.3: Our fixed ancillary charges

Mains	What the charge covers	Unit	Fee (£)
Application Fee ^{NC}	Issue and review application form, undertake network study, site survey and issue of quotation	per application	48
Re-quote fee ^{NC}	Costs of updating, recalculating, re-designing and re-issuing your quote	Flat fee	127
Design Fee ^C	Undertake network study and site	1-500 properties	235
per Development	survey	>500 properties	280



Mains	What the charge covers	Unit	Fee (£)
Demobilizing and remobilizing ^C	Costs associated with demobilizing and remobilizing equipment to carry out our work	per phase	3,436
Phase connections ^C	Costs associated with undertaking work in different phases	per phase	412
Trial hole ^C	Cost associated with exploratory excavation to identify the location of apparatus prior to works commencing	per hole	315
Additional site visit ^C	Where an additional site visit is required due to, e.g. changes required to the design	per meeting	99
Additional regulations inspection ^C or abortive visit fee ^C	Where an additional regulations inspection is required or where the customer cancels the inspection	per inspection	65
	inspection	are exclusive of VAT	

C = Contestable NC = Non-contestable All charges are exclusive of VA I

5.4. Our Requisition Charges for new Water Mains

Our standard fixed charges are presented in the table below:

Table 5.4: Our fixed Requisition Charges for laying new Water Mains

Type of pipe	Surface type	Unit		s connection ch Diameter:	arge
			63/90/ 125mm ^c	180/225/ 250mm ^c	315/ 355mm ^{NC}
PE pipe	Excavation by Others	£/metre	88	134	244
(Barrier Pipe not	Unmade Ground	£/metre	107	156	259
needed)	Highway verge	£/metre	112	161	269
	Flexible surface (footpath/ road/ carriageway)	£/metre	238	299	434
	Rigid surface/ carriageway	£/metre	262	323	454
PE	Excavation by Others	£/metre	121	136	170
Barrier Pipe	Unmade Ground		140	155	191
	Highway verge	£/metre	145	160	201
	Flexible surface (footpath/ road/ carriageway)	£/metre	271	297	366



Type of pipe	Surface type	Unit		s connection ch Diameter:	arge
			63/90/ 125mm ^c	180/225/ 250mm ^c	315/ 355mm ^{NC}
	Rigid surface/ carriageway	£/metre	295	322	386
C = Contes	table $NC = Non$	-contestable	All charges ar	e exclusive of VA	\T

Table 5.5: Our fixed charges for new mains connections

Surface type/ external	Unit	New mains connection charge Diameter:			
diameter for PE pipes		63mm ^{NC}	90/125mm ^{NC}	180/225/ 250mm ^{NC}	315/ 355mm ^{NC}
Excavation by Others	£/connection	4,397	5,517	6,951	13,006
Unmade Ground	£/connection	4,397	5,517	6,951	13,006
Highway verge	£/connection	4,451	5,624	7,058	13,163
Flexible surface (footpath/ road/ carriageway)	£/connection	5,051	6,854	8,396	14,767
Rigid surface/ carriageway	£/connection	5,268	7,191	8,766	15,178
C = Contestable	NC = Non-co	ntestable	All charges a	are exclusive of VA	T

5.5. Traffic management

To lay new Water Mains and connect them to the existing water network, we usually need to work in a footpath, road or carriageway. Consequently, traffic management is required for us to undertake the work safely and efficiently with as minimal disruption as possible to roads users.

All traffic management outside of the Development site is subject to planning and coordination with the local highways authority in accordance with the New Roads and Streetworks Act 1991, as amended by the Traffic Management Act 2004.

We operate within seven local highway authorities and each authority has its own set of traffic management charges. Highway Authorities that control the road network in our area are:

- Transport for London;
- London Borough of Merton;
- Croydon Council;
- London Borough of Sutton;



- Surrey County Council;
- Kent Highways; and
- West Sussex County Council.

Our fixed Requisition Charges for new Water Mains include standard traffic management measures. These can be:

Table 5.6: Standard traffic management measures included in our fixed charges

Standard traffic management measures
Bus stop suspension
Traffic light suspension
Pedestrian crossing suspension
Parking bay suspension
Permit charge (varies on region/road) per request for access
Charge for manual operation (per day)

However, additional charges may need to be levied depending on the type of traffic management measure required to access your property or Development. These charges are third party charges for major traffic light suspensions, full road closure and lane rental where applicable by Transport for London (TfL) and Surrey County Council.

Surrey County Council, Kent County Council and TfL introduced a lane rental scheme in 2021. The lane rental scheme applies to streets with a designation of "protected" or "traffic sensitive" on 7.5% of the road network.

The table below provides indicative (non-standard) Traffic Management Fees.

Table 5.7: Indicative (non-standard) Traffic Management Fees (excluded from our fixed charges)

Traffic management measure	Unit	Charge
Full road closure	£/day	2,500
Three way traffic lights (per week)	£/week	596
Four way traffic lights (per week)	£/week	666
Set out ¾ way lights	£/day	293
Lane rental	£/day	2,500
Diversion ⁶	£/day	75

All charges are exclusive of VAT

⁶ Although this is a lower value traffic management measure, diversions are needed when full road closures are required, as such diversions are captured as a non-standard traffic management fee.



We will work with you to ensure these costs can be minimised, where possible, by assessing the most cost-effective way of undertaking the work whilst meeting your requirements and timescales for connecting your property or Development.

5.6. Special circumstances for new Water Mains

Laying new Water Mains can be a complex endeavour and as such different charges may apply under special circumstances. For instance, there may be specific environmental issues associated with a Development. Such issues could include, but are not limited to:

- Ground conditions;
- Specialist traffic management;
- Protected species habitats;
- Archaeology;
- Water courses;
- Rail/bridge/motorway infrastructure crossings; and
- Proximity to schools, hospitals or timing with special events.

If your Development falls under special circumstances, we will calculate your charges as follows:

- An Application Fee will be charged as laid out in **Section 5.3**.
- A specialist site survey and Design Fee will be charged price on application.
- For the portions of the Development that are not subject to special circumstances, the charges will be based on the standard fixed charges laid out in **Section5.4**.
- For the portions of the Development that are subject to special circumstances, we will charge you for the costs incurred price on application.

The following table provides a non-exhaustive list of categories of charges that may apply under special circumstances and would be priced in quote, as requested.

Table 5.8: List of categories of charges that may apply under special circumstances

Category of charge	Sub-category
Reinstatement	Compliance with the New Roads and Streetworks Act 1991 Specification for Reinstatement of Openings (SROH)
	Additional depth of materials
	Road classification
	Matching road construction such as concrete
Water assets at additional depths	Dewatering
	Health and safety considerations
	Additional material excavation and reinstatement
Hazardous contaminated ground	Survey costs
	Disposal costs



Category of charge	Sub-category
	Pipework and ancillaries upgraded
Construction near other services	Site surveys
(e.g. high pressure gas mains, overhead power cables)	Third party costs
evernous perior subles,	Out of hours work
Work near to water sources, bridges	Site surveys
and other structures	3rd party costs
	Legal agreements
	Out of hours work
Crossings such as watercourses,	Site surveys
railways and motorways	3rd party costs
	Legal agreements
	Out of hours work
Invasive flora (e.g. Japanese	Site surveys
knotweed, Himalayan Balsam)	Specialist removal/disposal costs
Ecological impacts	Ecological surveys
	Protected species assessment and mitigation
Crossing third party land	Site surveys
	Compensation for landowners
	Legal agreements
Land purchase compensation	Land compensation
	Business owner compensation
	Property owner compensation
Work on strategic mains	Site survey
	Design
	Large diameter branch connection
	Pipework and ancillaries
	Out of hours work
Access to working area	Site survey
	Temporary access road
Site clearance and reinstatement	Site clearance
	Demolition of existing structures
	Landscaping and planting
	Tree avoidance or clearance
Exceptional ground conditions	Ground stabilisation

Page 28



Category of charge	Sub-category
	Dewatering
Security	Fencing
	Out of hours working
	Manning and patrols

5.7. How to apply and request for a quote for new Water Mains

5.7.1. Where no special circumstances apply

If you are looking to apply for SES Water to run a new water main for a Development, we will need to be receipt of our new connections application form on the website.

Once submitted we will reply by email with a document attached named 'application acknowledgement'. This document will contain our Application Fee which will depend on the type of Development and type of connection SES Water will carry out. The document will also request any further information we need.

Once the Application Fee has been paid and any further information requested has been provided the process is as follows:

- a survey and quote will be completed within 28 days;
- any quotation issued by us, will be valid for 90 days;
- Application Fee and Design Fee are required up front of any service provision; and
- subject to re-quote if the scope of work varies from the initial application.

The full cost of the quoted work for connections must be paid prior to works commencing onsite.

5.7.2. Where special circumstances apply

Where the application process varies from the above, the process is:

- Due to the complexities associated with special circumstances, an indicative quote, not fixed priced quote will be provided.
- Only actual costs will be charged to the developer, as such we may credit or debit the difference between the indicative quote.



6. Water Main Diversion Charges

6.1. Introduction

Altering or removing a public water main is referred to as a "diversion". Given network diversions are usually considered high risk and require diverting large diameter mains and reconnecting them in a different location these services are Non-contestable. This means that only SES Water can undertake diversionary works.

6.2. How we calculate our Diversion Charges

Due to the complexities associated with any diversionary works fixed charges do not apply. A full survey and understanding of the developer's requirements will be needed in order to provide a specific quotation for any works.

If you request diversionary works, we will calculate your charges as follows:

- Application Fee will be charged as laid out in <u>Section 5.3</u>.
- A specialist site survey and Design Fee will be charged price on application.
- The costs associated with diverting the Water Mains, including excavation, reinstatement, traffic management, site visits, etc. will be priced on application.

6.3. How to apply and request a quote for diversions

If you are looking to apply for SES Water to divert a water main we will need to be receipt of our new connections application form on the website.

Once submitted we will reply by email with a document attached named 'application acknowledgement'. This document will contain our Application Fee and will also request any further information we need.

Once the Application Fee has been paid and any further information requested has been provided, the process is as follows:

- a survey and quote will be completed within 28 days;
- Application fee and Design fee are required up front of any service provision;
- subject to re-quote if the scope of work varies from the initial application.
- Any quotation issued by us, will be valid for 90 days.

The full cost of the quoted work for connections must be paid prior to works commencing onsite.

Additional costs shall be levied for any unplanned phasing of the works, repeat samples and testing, or any unintended restriction of access for the agreed works to be undertaken. Prices for such work are included in **Section 5.3**.



7. Charges applicable to Self-Lay Providers

7.1. Introduction

As explained in <u>Section 2.1</u>, Contestable Work can be carried out by Self-lay providers (SLPs) or SES Water. It includes the majority of work a developer needs to serve a new property or Development and includes all the work to lay new Water Mains including testing.

Since January 2021, water companies need to publish an Annual Contestability Summary (ACS) on their website. Our latest Annual Contestability Summary (ACS) can be found within our <u>Template Design and Construction specification document</u>. Our ACS states the activities which we consider to be Contestable.

In summary, work we consider Contestable includes:

- For new Service Connections, an SLP can carry out a connection for pipe diameter of less than 63mm, unless the main is categorised as a strategic main. For connections of 63mm or above, only SES Water can carry out the work.
- For <u>new Water Mains</u>, all pipe laying can be undertaken by an SLP. However, mains connections requiring a pipe diameter of 63mm or more can only be done by SES Water.

Work we consider Non-contestable includes:

- New Service Connections and mains connections requiring pipe diameter of 63mm or above;
- Network reinforcement works and related design;
- The connection, commissioning or decommissioning of diverted mains;
- Service Connections or mains connections that pose heightened risk; and
- Pipe sizing criteria.

7.2. How we work with SLPs

SLPs receive the same service from us as all other applicants.

SLPs are accredited to the Water Industry Regulation Scheme, administered by Lloyd's Register on behalf of the water industry in England and Wales. This means they:

- have demonstrated they can carry out the water connection work to the same technical, quality and safety standards that SES Water would;
- as SES Water adopt the new Water Mains and/or Service Connections afterwards, it gives applicants the same end result as if SES Water did the entire job; and
- are subject to regular reviews and site visits by Lloyd's Register to check the ongoing quality of their work.

We support SLP and when arranging supplies for a site or new property, we want applicants to choose the installer that best suits their needs and timescales. This may or may not be us.



SLPs could be able to offer terms that fit in better with your construction programme and might also be able to install multiple utilities.

During 2021/22 we amended our website and application forms to ensure all applicant types are aware of the options available to them.

Our aim is to work in true partnership with SLPs, they support us in delivering connections for the Development activity across our region. This helps to enable growth, in our region.

Since January 2021 Ofwat are introducing a standard practice across the water industry in England for water companies to follow when adopting self-laid mains and services. More details on the new standard practice, also known as the water code for adoption can be found on Water UK website.

Our <u>Model Water Adoption Agreement</u> and appendices which explain the minimum information we require, and the <u>Design and Construction Specification</u> standards can be found on our webpage.

7.3. Our charges for Development by Self-Lay Providers

7.3.1. Service Connections

If you choose an SLP to undertake the work associated with any Service Connections work, we will charge for an Application Fee and a Design Fee on the same basis as set out in Table 4.2 and captured in Table 7.1 below for ease of reference. However, if you wish the SLP to do the design, we will only charge you an Application Fee and a Design Checking Fee. Note that if your application is a converted application (i.e. originally a mains application which subsequently you decide to progress under the self-lay option), no Design Checking fee will be charged, unless there was a change in the design.

For ease of reference, we have also identified whether each charge is Contestable or Non-contestable by using C and NC in superscript (e.g. Application Fee^{NC}, Design^C) next to each type of charge.

Table 7.1: Our fixed charges for application and design of a new Service Connection

Who does the design?	Service Connections	What the charge covers	Unit	Fee (£)
Applicable charges where an SLP requests SES Water to do the design	Application Fee ^{NC}	Issue and review application form, and issue quotation	per application	48
	Design Fee ^C	Undertake network study and site survey	1-20 connections	30
			>20 connections	51
Applicable charges where an SLP does the design	Application Fee ^{NC}	Issue and review application form, and issue quotation	per application	48



Who does the design?	Service Connections	What the charge covers	Unit	Fee (£)
	Design Checking Fee ^{NC}	Review of Accredited Third Party design	Flat fee	32
C = Contestable	NC = Non-contestable	All charges are e	xclusive of VAT	

Additionally, you will need to purchase a water meter device from us. Our supply-only charges for water meter devices, boundary boxes and manifold boxes are captured in <u>Table 7.2</u>, <u>Table 7.3</u> and <u>Table 7.4</u> below.

Table 7.2: Our fixed charges for the supply of water meter devices

Meter type		Unit	Fee (£)	
15mm AMR meter ^{N0}		£/meter		61
15mm external bour	ndary meter ^{NC}	£/meter		20
20/25mm AMR met	er ^{NC}	£/meter		74
40mm AMR meter ^{NO}		£/meter		160
50mm external bour	ndary meter ^{NC}	£/meter		85
C = Contestable	NC = Non-contestable)	All charges are exclusive of VAT	

Table 7.3: Our fixed charges for the supply of boundary boxes

Meter type		Unit	Fee (£)	
25mm MSM Chambe Adjustable ^{NC}	er & Lid Height	£/box		25
C = Contestable	NC = Non-contest	able	All charges are exclusive of VAT	

Table 7.4: Our fixed charges for the supply of manifold boxes

Meter type		Unit	Fee (£)	
4 Port MSM Meter	Chamber ^{NC}	£/box		290
6 Port MSM Meter	Chamber ^{NC}	£/box		326
C = Contestable	NC = Non-con	testable	All charges are exclusive of VAT	

If you require a comparative quote from us, we will charge you on the same basis as set out in **Table 7.1**.

7.3.2. New Water Mains

If you choose an SLP to undertake some or all of the on-site work associated with laying new Water Mains and designing the new scheme, we will not charge for this. However, we will charge a fee to design the Non-contestable elements of the mains connection as well as review the mains design produced by your SLP.

Our fixed ancillary charges are presented in **Table 7.5** below.



Table 7.5: Our fixed charges for application and design of a new Water Mains

Who does the design?	Service Connections	What the charge covers	Unit	Fee (£)
Applicable charges where an SLP requests SES Water to do the design	Application Fee ^{NC}	Issue and review application form, and issue quotation	per application	48
	Design Fee ^C	Undertake network study and site survey	1-500 properties	235
			>500 properties	280
Applicable charges where an SLP does the design	Application Fee ^{NC}	Issue and review application form, and issue quotation	per application	48
	Off-site design and on-site Design Checking Fee ^{NC}	Design for off-site mains connection and Design Checking produced by SLP	Flat fee	125

As mains connections greater than 63mm are Non-contestable, we will undertake the work and any mains laying outside of the property boundary (also known as off-site work). Our charges for these works are the same as the ones in <u>Table 5.5</u>. We will also charge an Application Fee for mains as per <u>Table 5.3</u>.

If you require a comparative quote from us, we will charge you on the same basis as set out in **Table 5.5**.



PART B - OTHER CHARGES

8. Infrastructure Charge

8.1. Introduction

An Infrastructure Charge is payable when a property is connected to the water network for the first time. The charge is a contribution to the additional cost of providing the infrastructure of pipes, pumping stations and treatment works necessary for the provision of water services as a consequence of new Developments.

8.2. How we calculate our Infrastructure Charge

Following Ofwat's clarification in relation to setting the Infrastructure Charges⁷, , we made minor changes to the way we calculate the Infrastructure Charge to be compliant with the English New Connection Rules.

For Charging Year 2022/23, our Infrastructure Charge is calculated by:

- (a) Taking the sum of the spend on water network reinforcement associated with new connections over a five-year rolling forecast period.
- (b) Taking the sum of the estimated number of new connections over a five-year rolling period.
- Infrastructure Charge is therefore calculated as (a) divided by (b).

$$Infrastructure\ charge = \frac{a}{b}$$

The result gives us a £/connection Infrastructure Charge.

As a result of this, the Infrastructure Charge for 2022/23 is lower than for Charging Year 2021/22. Overall, this approach ensures that current and future expenditure on to the network to cover the demand for new Development and growth is reflected fairly and transparently to all customers.

We apply a single level of Infrastructure Charge across our supply area, i.e., a flat rate, as we plan our water supplies as a single water resource zone and have the ability to supply much of the area from more than one treatment works.

⁷ See Section 4: https://www.ofwat.gov.uk/consultation/consultation-on-updating-ofwats-charging-rules/



8.2.1. Standard domestic property

The Infrastructure Charge is calculated based on a standard domestic property, i.e., a separately billed house, or flat requiring a 25mm Service Connection.

For 2022/23 our Infrastructure Charge for a standard domestic property is presented in **Table 8.1** below.

Table 8.1: Our standard domestic property Infrastructure Charge

Infrastructure Charge	Unit	Fee (£)
Infrastructure Charge	£/connection	312

All charges are exclusive of VAT

Although the Infrastructure Charge is lower in 2022/23 (£312) compared to 2021/22 (£417), the net Infrastructure Charge is higher given the lower Income Offset applied (see **Section 10** for more details).

As we are a water-only company, our Infrastructure Charge is for our own water infrastructure. We also collect sewage Infrastructure Charges on behalf of Thames Water where applicable. These prices are set by Thames Water on an annual basis. For more information, please refer to Thames Water website.

8.2.2. Non-standard domestic and non-domestic properties

For domestic and non-domestic properties requiring a Service Connection greater than 25mm, e.g., student housing, offices or care homes, a Relevant Multiplier is applied to the Infrastructure Charge based upon the number of water fittings and their related loading units where provided. The rationale for applying the Relevant Multiplier is to reflect the increased impact larger Service Connections have on our network.

The Relevant Multiplier is based on each type of water fitting being assigned a "loading unit" based on the amount of water it uses. The industry-wide assumption is that the average number of units for a standard property is 24 which represents a Relevant Multiplier of 1.0.

To calculate the Relevant Multiplier for each non-standard property on a Development where the Relevant Multiplier applies, we use the following approach:

- Add up the loading units attributable to the number and type of water fittings in a nonstandard property.
- Divide the aggregate loading units by 24.

The resulting number is the Relevant Multiplier. If the resulting number is less than 1, the relevant multiplier will be 1. This Relevant Multiplier is then applied to the standard water Infrastructure Charge in order to calculate the amount payable for the relevant connection.



Table 8.2: Loading units for non-standard and non-domestic properties to calculate the Relevant Multiplier

Appliance type	Loading units
WC flushing cistern	2.0
Wash Basin in house	1.5
Wash Basin Elsewhere	3.0
Bath Tap size 20mm nominal	10.0
Bath Tap size over 20mm	22.0
Shower	3.0
Sink Tap size 20mm nominal	3.0
Sink Tap size over 20mm	5.0
Spray Tap	0.5
Bidet	1.5
Domestic Appliances	3.0
Commercial /Communal Appliances	10.0
Any other water outlet	3.0

Example of a residential Development

- The residential Development consists of 10 luxury flats with a common billing agreement.
- Total loading units are 300 (based on the appliance type fitted in the luxury flats).
- Divide the total loading units by the standard loading.

Relevant Multiplier = 300 ÷ 24

Relevant Multiplier = 12.5

• The resulting Infrastructure Charge for the whole Development (all 10 luxury flats) is therefore: Relevant Multiplier x standard Infrastructure Charge

 $12.5 \times £312 = £3,900$

Example of a commercial Development

- The commercial Development consists of a building containing two office spaces.
- The combined loading units of the entire commercial Development is 470, i.e. based on the appliance type fitted in the commercial Development.
- Divide the total loading units by the standard loading.
 Relevant Multiplier = 470 ÷ 24

Relevant Multiplier = 19.6

• The resulting Infrastructure Charge for the entire commercial Development (both office spaces) is therefore:

Relevant Multiplier x standard Infrastructure Charge 19.6 x £312 = £6,115



Where no table of loading units is provided but a flow rate is requested, BSEN 806 Part 3 Appendix B shall be used to convert the flow rate to loading units to calculate the relevant multiplier.

Where a table of loading units is provided but a meter and connection size of higher capacity is requested, BSEN 806 Part 3 Appendix B shall be used to convert the maximum continuous flow of the requested meter size to loading units to calculate the relevant multiplier. Alternatively, the connection shall be provided with no additional capacity and shall be sized based on the table of loading units provided.

We also offer reduced Infrastructure Charges for water efficient properties and redeveloped sites. See <u>Section 8.3</u> below.

8.3. Our offering for reduced Infrastructure Charge for redeveloped sites

Infrastructure Charge is discounted to zero where a site is developed or redeveloped and there were, within the period of five years before the Developments or redevelopment began on that site, premises with a water connection (direct or indirect) for domestic purposes. Any additional connections will be subject to Infrastructure Charges and appropriate discounts as previously explained.

For instance, if a new Development of 20 properties is built on a site that previously had five properties and were connected to the network in the last five years, the Infrastructure Charge will be reduced to apply to 15 properties.



9. Environmental incentive

A discount on the Infrastructure Charge is available for properties built to a higher standard of water efficiency than required by building regulations.⁸

We offer the following discounts:

- A 15% reduction on the Infrastructure Charge per connection if all bathroom fittings are 'A'-rated based on the water label OR rainwater harvesting or greywater recycling is fitted. This equates to a water usage of around 105 litres/person/day.
- A 30% reduction on the Infrastructure Charge per connection if all bathroom fittings
 are 'A'-rated based on the water label AND either rainwater harvesting, or greywater
 recycling is fitted. This equates to a water usage of around 80 litres/person/day.

The developer shall provide evidence of the rating of fittings to be installed. Where rainwater harvesting or greywater harvesting is installed, we will require evidence that the pipework connections to the system are installed by a plumber qualified under the Watersafe™ scheme.⁹

We also require evidence that these systems are maintained under a management contract to ensure they continue to provide water efficiency savings and to minimise the risk of leakage or water quality issues.

⁸ Building requirements are contained in Part G of the Building Regulations, 2010.

⁹ www.watersafe.org.uk



10. Maintaining the broad balance of charges

We have made provision for a discount on the Infrastructure Charge for each new property connected to the network in order to broadly maintain the balance of charges between developers and other customers. This discount is known as the Income Offset.

For Charging Year 2021/22 we implemented a new approach to calculate the Income Offset instead of using the Discounted Aggregate Deficit (DAD) approach. The new approach applies a fixed Income Offset rate to our mains requisitions costs to keep the contributions of developers and other customers (in percentage terms) broadly balanced over time.

The Income Offset rate has been derived by looking at the historical Income Offset offered in the three years prior to 1 April 2018 against mains requisition costs. Our simplified approach consists of using a fixed Income Offset rate, i.e., a percentage, to calculate the Income Offset per connection.

This is done by:

- (a) Taking the sum of the forecast spend on mains requisition in the Charging Year;
- (b) Multiplying (a) with the fixed Income Offset rate; and
- (c) Dividing (b) by the forecast of new connections for the Charging Year.

For Charging Year 2022/23, we have maintained the same approach.

Our fixed allowance for the Income Offset for 2022/23 is presented in **Table 10.1** below.

Table 10.1: Our Income Offset

Income Offset	Unit	Fee (£)
Income Offset	£/connection	-247

All charges are exclusive of VAT

The Income Offset of £247 is applied as a discount to the Infrastructure Charge of £312. As such the net Infrastructure Charge is £65 per connection for 2022/23. This is an increase in cost to the developer compared to the net Infrastructure Charge of £2 in 2021/22.

We have used the same methodology as in 2021/22 to calculate our Income Offset for 2022/23. However, the 2022/23 Income Offset is lower than in 2021/2, due to the underlying assumptions driving this calculation. This lower Income Offset is a step towards gradually reducing the Income Offset over the next few years in such a way that the Income Offset is removed completed by 2025, as per Ofwat's October 2021 conclusions on the scope and balance of developer charges and incentives. We intend to follow a glide path towards an Income Offset of zero in the next few years to minimise impact on customer bills.



PART C - PRACTICAL ISSUES

11. Transitioning to the new charging arrangements in April 2022

Our new Charging Arrangements are effective from 1 April 2022 until 31 March 2023.

All applications received before 1 April 2022 will be subject to our 2021/22 Charging Arrangements. Our quotes are valid for 90 days.

After 1 April 2022, if a customer has not accepted and paid for a previous quote issued under the 2021/22 Charging Arrangements that is still within the validity period and feel they would be better off under the new 2022/23 Charging Arrangements, they can request a requote (subject to a requote fee). Once the new quote is produced based on the 2022/23 Charging Arrangements, the customer has the choice to accept and proceed under the initial quote or the new quote.

For the avoidance of doubt, the payments options for the Infrastructure Charge (and associated Income Offset) remain unchanged for 2022/23:

A customer has two payment options for Infrastructure Charges:

- A customer can pay for the Infrastructure Charge upfront, at the same time as paying for the rest of the quote.
- A customer can pay for the Infrastructure Charge in arrears, upon completion of the works.

In either case, the customer pays for the Infrastructure Charge as quoted.

All quotes issued after 1 April 2022 will be subject to our 2022/23 Charging Arrangements.



PART D - APPENDICES

Appendix A **Definitions**

Term	Description
Accredited Third Party	means a recognised organisation who, in respect of Contestable Work and Services, demonstrates competence, at all relevant times, by satisfying the following: (i) accreditation under WIRS; and/or (ii) the Water Company's local accreditation arrangements in relation to a specified activity
Act	The Water Industry Act 1991 as amended from time to time.
Administration Fee	means the fee associated with general administration activities, after the cost advice stage, relating to the construction phase, which can include processing any payments, scheduling the works, supervision and project management, and processing information into relevant billing/management systems. This would not include site-based activities covered in construction costs, such as additional site visits.
Adoption	means the process whereby assets are vested in the water company and subsequently maintained at its expense.
Alternative Point of Connection	means another location indicated by the Water Company which is neither i) a practical location indicated by the Developer Customer, nor ii) the nearest practical location where the existing Water Main or Sewer is the same size or larger than the new connecting Water Main or Sewer.
Annual Contestability Summary	means the standard format document published annually (or more frequently) by the Water Company on its website setting out which work and services are Contestable Work and Services and which are Non-contestable Work and Services as described in section 3 of the Water Sector Guidance (see www.water.org.uk/water-sectorguidance-approved-documents/).
Application Fee	means the fee levied at point of application, which is associated with upfront application processing, which can include reviewing and acknowledging an application, checking that all relevant information has been received, preparing a cost advice, an agreement or the acceptance for the proposed works.
Asset Payment	means: i. in relation to a section 51A agreement with a water undertaker, the amount described in section 51CD(3) of the Water Industry Act 1991; and ii. in relation to a section 104 agreement with a sewerage undertaker, the amount described in section 105ZF(3) of the Water Industry Act 1991.
Barrier Pipe	means a polyethylene (PE) pipe with an aluminium barrier layer conforming to water industry specification 4-32-19.



Term	Description
Branch Connection	means the connection of new pipework to an existing Water Main such to provide a supply of water to a Development.
Carriageway	Tarmac covered ground.
Charges Scheme Rules	means the Charges Scheme Rules issued by Ofwat sections 143(6A) and 143B of the Water Industry Act 1991.
Charging Arrangements	means a document setting out the charges and/or the methodologies for calculating them, applied by the water or sewerage undertaker in accordance with the Charging Rules issued by Ofwat.
Charging Year	means a calendar year running from 1 April in a given year to 31 March in the following year.
Communication Pipe	means any part of a Service Pipe which a Water Company could be, or have been, required to lay under section 46 of the Water Industry Act 1991. Typically, it consists of a pipe laid from an existing or newly laid Water Main to the boundary of a property and may include a meter housing and / or external stop valve.
Connection Charges	means charges that will be imposed by that undertaker for work carried out by it in accordance with the duties (or rights) created by the following provisions of the Water Industry Act 1991: section 45(1) (connection with Water Main); section 46(1) (ancillary works for purposes of making a domestic connection); section 98(1A) (provision of lateral drains); section 101B (construction of lateral drains following construction of a public sewer) or section 107(1) (right of undertakers to make communication with Public Sewer) (together, "Connection Charges").
Contaminated Land	means land by which a water company will install or request the installation of barrier pipe, following review of the previous use of site, or where proven necessary, in accordance with section 78A of the Environmental Protection Act 1990.
Contestable Work	means the work or services that can be completed by either a Water Company or an Accredited Third Party, with the work and services relating to the provision of water supplies defined in each Water Company's Annual Contestability Summary. For work related to new sewerage services, the majority of work is considered contestable, excluding diversions and requisitions.
DAD	Discounted aggregate deficit approach. Historical approach used to calculate the Income Offset in previous Charging Years .
Design Checking Fee	means the cost of checking a design submitted by an Accredited Third Party.
Design Fee	means the cost of designing against the application, providing a detailed site drawing and design, specification and cost advice.
Developer Customer	means any person or business which is responsible for a Development, or any person making an application for water or sewerage services to which these rules apply. The person or business may include a developer, New Appointee or Self-Lay Provider.



Term	Description
Developer Services	means, collectively, the activities associated with serving Developer Customers, which may include the provision of new Water Mains, Communication Pipes, Lateral Drains, diversions of water assets and connections made to supply water for building purposes.
Development	means premises on which there is a building or buildings, or on which there will be a building or buildings when proposals made by any person for the erection of any buildings are carried out, and which require connection with, and/or modification of, existing water or sewerage infrastructure.
Diversions	The alteration or removal of a public water main or sewer in accordance with section 185 of the Act only.
Diversion Charges	means charges imposed by that undertaker pursuant to section 185(5) of the Water Industry Act 1991.
Domestic premises	Any premises used wholly or partly as a dwelling or intended for such use.
Domestic Use	means water used primarily for domestic purposes, including for drinking, washing, cooking, central heating and sanitary purposes.
Domestic purposes	As defined in The Water Industry Act 1991.
English New Connection Rules	means the Charging Rules for New Connection Services (English Undertakers) issued by Ofwat under sections 51CD, 105ZF, 144ZA and 143B of the Water Industry Act 1991.
Excavation by Others	means any work undertaken by someone other than the Water Company in excavation, backfilling or reinstatement.
Excavation by Water Company	means any work undertaken by the Water Company (or an agent acting on their behalf) in excavation, backfilling or reinstatement.
Existing Main	means a Water Main that was commissioned independently of development commencing.
Far Side Connection	means a connection between premises and an existing water main on the opposite side of the street to those premises, to a maximum communication pipe length of distance of 18 metres, for which a straight linear meterage rate is not applied. Where the water main is located in the centre line of the street then the connection will be considered a Far Side Connection.
Fixed Charges	means charges which are fixed in amount or which are calculated by reference to a predetermined methodology set out in a Water Company's Charging Arrangements, the application of which allows calculation at the outset of the total amount owing in a given Charging Year in respect of the charges in question. For the avoidance of doubt, a Water Company may impose Fixed Charges by reference to a unit measurement (for example, per megalitre). Furthermore, a Water Company may offer more than one Fixed Charge in charging for a service provided in accordance with the present rules (for example, by differentiating between different geographic areas).
Flexible carriageway	A road with surface type covered by flexible tarmac.



Term	Description
Flexible footpath	A footpath with a surface type covered by flexible tarmac.
Footpath	means a hard-surfaced area intended for use by pedestrian or cyclists.
Highway verge	A surface type that requires soft excavation, e.g., grass, topsoil.
Household Premises	means any premises used principally as a domestic dwelling or intended for such use, such as a house or flat.
Income Offset	means a sum of money, that may be offered by the undertaker, against the Infrastructure Charges, in recognition of revenue likely to be received by the relevant undertaker in future years for the provision of: i) supplies of water to the premises connected to a Water Main; or ii) sewerage services to the premises connected to a Sewer, and "Income Offsetting" shall be construed accordingly;
Income Offsetting	See Income Offset
Infrastructure Credit	means a credit which may be applied when there has previously been a billable account on the same site/address. The eligibility criteria and method of calculating Infrastructure Credits is defined by the Water Company in its Charging Arrangements. This term is autonomous from any incentives applied against the infrastructure charge, for water efficiency for example. These are defined in the term Water Efficiency Incentive.
Infrastructure Charge	means the charges described in section 146(2) of the Water Industry Act 1991. That is, a charge paid by the Developer Customer to the Water Company when a property is connected to the company's water supply or sewer network for the first time. The charges fund wider network reinforcement to meet the increased demand arising from the new connections.
Lateral Drain	means (a) that part of a drain which runs from the curtilage of a building (or buildings or yards within the same curtilage) to the Sewer with which the drain communicates or is to communicate; or (b) (if different and the context so requires) the part of a drain identified in a declaration of vesting made under section 102 of the Water Industry Act 1991 above or in an agreement made under section 104 of this Act.
Manifold Connection	means where a Communication Pipe connects with a manifold to which separate Supply Pipes are connected and meters may be fitted.
NAV	means a company appointed by Ofwat through the new appointments and variations process to provide water and/or sewerage services to customers in an area previously served by the incumbent Water Company. A new appointment is made when Ofwat appoints a company for the first time to provide services for specific geographic area. A variation occurs where an existing appointment is varied to amend the area served.
Near Side Connection	means a connection between premises and an existing Water Main on the same side of a street to those premises. Where the Water Main is in the centre line of the street then the connection will be considered a Far Side Connection.



Term	Description
Network Assembly	means components such as sluice valves or washouts, including associated chambers, needed to operate and maintain a water network.
Network Reinforcement	means work to provide or modify such other specified types of infrastructure (mains and tanks, service reservoirs, pumping stations, or sewers) as is necessary in consequence of the need to provide adequate water supply and/or sewerage capacity to a development at which mains, service pipes, public sewers and/or lateral drains have been installed or connected by the company imposing the charge or by a company with whom the company has entered into an agreement for bulk supply or bulk discharge.
New Appointee	means a company holding an appointment as a relevant undertaker where the conditions of that appointment limit the charges that can be fixed under a charges scheme by reference to the charges fixed by one or more other relevant undertakers.
New Connection Services	The collective term for new Water Mains, new Sewers, new Service Connections, Lateral Drains, Waste Connections and Diversions.
Non-contestable Work	means work or services that can only be completed by the Water Company (or an agent acting on their behalf) and, in the case of work or services associated with the provision of water supplies, is defined in each Water Company's Annual Contestability Summary.
Non-domestic Use	means water used primarily for non-domestic purposes, including anything not for Domestic Use, such as water for industrial or business use (including manufacturing processes, washing and cleaning and cooling), agricultural use and filling swimming pools.
Non-household Premises	means any premises not a household premises, being used principally for industrial, business, recreational or community purposes and not as a dwelling, or intended for such use.
Non-standard Connection	means a service sized above the standard size as defined by the Water Company.
Ofwat	means the Water Services Regulation Authority.
Off-site	means construction works or the provision, modification or connection of water or sewerage structures and facilities carried out or proposed to be carried out outside the boundary of the Development up to the Point of Connection, and does not include Pre-Construction Activities.
On-site	means construction works or the provision, modification or connection of water or sewerage structures and facilities carried out or proposed to be carried out within the boundary of the Development, and does not include Pre-Construction Activities.
Phase	means a discrete part of a Development which the Developer Customer chooses to separately progress.
Point of Connection	means a location which is either i) a practical location indicated by a Developer Customer where the existing water main or sewer is the same size or larger than the new connecting main or sewer or, where they have not indicated a location, ii) the nearest practical location where the existing water main or sewer is the same size or larger than the new connecting main or sewer.



Term	Description
Pre-Construction Activities	means activities before On-Site works or Off-Site works are begun, which might include application, administration and design.
Pre-Planning Enquiry	means an enquiry submitted by a Developer Customer to understand the infrastructure requirements or considerations for proposed developments.
Pre-Planning Enquiry Response	means a report by the Water Company in response to a Pre-Planning Enquiry that will confirm i) if the development can be supplied with water, ii) capacity within the wastewater network, iii) if any reinforcement work will be required to supply the site together, iv) and, if applicable, identify any existing assets crossing the site which may require diverting or protecting, and v) if Network Reinforcement is required to supply the site, what indicative capital cost or range of costs is likely for these works.
Relevant Multiplier	means a calculation to determine the Infrastructure Charges payable relating to Non-household Premises or Household Premises subject to a common billing agreement and is based on the number and type of water fittings proposed for those premises.
Requisition Charges	charges that will be imposed by that undertaker for work carried out by it in accordance with the duties imposed by section 41(1) (provision of requisitioned Water Main) and section 98(1) (provision of requisitioned public sewer) of the Water Industry Act 1991 (together, "Requisition Charges").
Rigid carriageway	A road with surface type covered by concrete.
Road	means a hard-surfaced area intended for vehicles.
Self-certification	means the activity whereby an Accredited Third Party inspects, checks and certifies installations, both internal and external to a premise, as being compliant with relevant standards and requirements.
Self-Lay	means the provision of water pipes and associated infrastructure and services by an Accredited Third Party other than the undertaker in accordance with section 51A of the Water Industry Act 1991, and/or of sewers and associated infrastructure by a third party other than the undertaker in accordance with section 104 of the Water Industry Act 1991.
Self-Lay Provider or SLP	means an Accredited Third Party other than the undertaker who can provide the water pipes and associated infrastructure and services in accordance with section 51A of the Water Industry Act 1991, and/or a third party other than the undertaker who can provide the sewers and associated infrastructure and services in accordance with section 104 of the Water Industry Act 1991.
Service Connection	means the joining of a Service Pipe to a Water Main which is provided under section 45 and 46 of the Water Industry Act 1991.
Service Pipe	means a pipe, which is, or is to be, connected with a Water Main for supplying water from that main to any premise.
Site Specific	refers to the carrying on or the product of Off-site and/or On-site work and "Site Specific Work" shall be construed accordingly. It does not refer to costs or work required as part of Network Reinforcement.
Site Specific Work	see Site Specific



Term	Description
Small Company	means a New Appointee.
Supply Pipe	means the part of the Service Pipe that is not the Communication Pipe, and which remains the customer's responsibility.
Traffic Management Fees	means charges to cover the cost of working in the highway safely as a result of compliance with the Traffic Management Act 2004.
Trial hole	means exploratory excavation to identify the location of apparatus, prior to works commencing.
Undertaker	means water undertaker or sewerage undertaker.
	A company appointed under the Water Industry Act 1991 to provide water services to a defined geographic area and which owns the supply system and other infrastructure.
Unmade Ground	means ground which does not have a man-made surface, and may feature grass and topsoil.
Upsizing	means where the Water Company instructs that new Water Mains and/or Sewers are increased in size beyond that required to satisfy the minimum design for a specific Development. This may be to facilitate future development and is deemed Network Reinforcement.
Water Company	means a company holding an appointment as a water or sewerage undertaker under the Water Industry Act 1991.
Water Efficiency Incentive	means, where offered, a reduction in infrastructure charges to a Developer Customer where they evidence that a Development will or does meet a stipulated threshold for reduced water consumption, as defined in the Water Company's Charging Arrangements and/or specific environmental policies.
Water Industry Registration Scheme (WIRS)	means the scheme operated by Lloyd's Register EMEA on behalf of Water UK and its members, which certifies the competence of companies undertaking Self-Lay, or such other scheme as replaces it from time to time.
Water Main	means any pipe, not being a pipe for the time being vested in a person other than the undertaker, which is used or to be used by a water undertaker or licensed water supplier for the purpose of making a general supply of water available to customers or potential customers of the undertaker or water supply licensee, as distinct from for the purpose of providing a supply to particular customers. This definition includes tunnels or conduits which serve as a pipe and any accessories for the pipe.
Water Regs UK	means the company responsible for running the Water Industry Approved Plumber Scheme (WIAPS) on behalf of the water industry in England and Wales, formerly provided under the Water Regulations Advisory Scheme. The company promotes compliance with the Water Fitting Regulations 1999 and other relevant standards across the UK to protect customers.
Water Regulations Advisory Scheme (WRAS)	means a compliance mark that demonstrates that an item or product complies with standards set out by Water Supply (Water Fittings) Regulations 1999.

January 2022

SES Water

Developer Services Charging Arrangements 2022/23



Term	Description
Water Sector Guidance	means guidance documents published in accordance with Ofwat's Code for adoption agreements, relating to the adoption of water assets and available at www.water.org.uk/water-sector-guidance-approved-documents/.



Appendix B Summary of our 2022/23 charges

B.1. Services connections

Table 4.2: Our fixed ancillary charges

Service Connections	What the charge covers	Unit	Fee (£)
Application Fee ^{NC}	Issue and review application form, and issue quotation	per application	48
Administration Fee ^C	Receival of payment, schedule of installation and issuance of work to contractor, creation of account, updating records, quality audit	per connection	170
Design Fee ^C	Undertake network study and site	1-20 connections	30
	survey	>20 connections	51
Re-quote fee ^{NC}	Costs of updating the network study, recalculating and re-issuing your quote	Flat fee	32
Demobilizing and remobilizing ^C	Costs associated with demobilizing and remobilizing equipment to carry out our work	Per phase	379
Phase connections ^C	Costs associated with undertaking work in different phases	per phase	412
Trial hole ^C	Cost associated with exploratory excavation to identify the location of apparatus prior to works commencing	per hole	315
Additional site visit ^{NC}	Where an additional site visit is required due to, e.g. changes required to the design	per meeting	99
Additional regulations inspection ^c abortive visit fee ^c	Where an additional regulations inspection is required or where the customer cancels the inspection	per inspection	65
C = Contestable $NC = N$	Ion-contestable All charges	are exclusive of VA	Γ

Table 4.3: Our fixed charges for the supply of water meter devices

Meter type	Unit	Fee (£)	
15mm AMR meter ^{NC}	£/meter		61
15mm external boundary meter ^{NC}	£/meter		20
20/25mm AMR meter ^{NC}	£/meter		74
40mm AMR meter ^{NC}	£/meter		160

SES Water



Meter type		Unit	Fee (£)	
50mm external bou	indary meter ^{NC}	£/meter		85
C = Contestable	NC = Non-contestable		All charges are exclusive of VAT	

Table 4.4: Our fixed charges for Service Connections

Type of pipe	Surface type	Unit	Charge Diameter: 25mm ^c	Charge Diameter: 32/ 50mm ^c	Charge Diameter: 63mm ^{NC}
PE pipe (Barrier	Excavation by Others	£/connection	372	884	3,342
Pipe not needed)	Unmade Ground	£/connection	383	896	3,342
,	Highway verge	£/connection	523	1,036	3,413
	Flexible surface (footpath/ road/ carriageway)	£/connection	772	966	4,159
	Rigid surface/ carriageway	£/connection	927	1,439	4,422
PE Barrier	Excavation by Others	£/connection	512	1,025	3,342
Pipe	Unmade Ground	£/connection	524	1,037	3,342
	Highway verge		658	1,171	3,413
	Flexible surface (footpath/ road/ carriageway)	£/connection	907	1,104	4,159
	Rigid surface/ carriageway	£/connection	1,062	1,574	4,422
PE Pipe (cost	Excavation by Others	£/metre	43	43	56
over 2 metres)	Unmade Ground	£/metre	55	55	63
metres)	Highway verge	£/metre	56	56	65
	Flexible surface (footpath/ road/ carriageway)	£/metre	94	94	108
	Rigid surface/ carriageway	£/metre	137	137	146
PE Barrier	Excavation by Others	£/metre	47	47	81
Pipe	Unmade Ground	£/metre	59	59	89
	Highway verge	£/metre	60	60	90



Type of pipe	Surface type	Unit	Charge Diameter: 25mm ^c	Charge Diameter: 32/ 50mm ^c	Charge Diameter: 63mm ^{NC}
(cost over 2 metres)	Flexible surface (footpath/ road/ carriageway)	£/metre	98	98	133
	Rigid surface/ carriageway	£/metre	141	141	171
C = Contes	stable NC =	Non-contestable	All cha	rges are exclusive of VAT	-

Table 4.6: Indicative (non-standard) Traffic Management Fees (excluded from our fixed charges)

Traffic management measure	Unit	Charge
Full road closure	£/day	2,500
Three way traffic lights (per week)	£/week	596
Four way traffic lights (per week)	£/week	666
Set out ¾ way lights	£/day	293
Lane rental	£/day	2,50010
Diversion ¹¹	£/day	75

All charges are exclusive of VAT

B.2. New Water Mains

Table 5.3: Our fixed ancillary charges

Water Mains	What the charge covers	Unit	Fee (£)
Application Fee ^{NC}	Issue and review application form, undertake network study, site survey and issue of quotation	per application	48
Re-quote fee ^{NC}	Costs of updating, recalculating, re-designing and re-issuing your quote	Flat fee	127
Design Fee ^C	gn Fee ^C Undertake network study and site survey		235
			280
Demobilizing and remobilizing ^c	Costs associated with demobilizing and remobilizing equipment to carry out our work	per phase	3,436

¹⁰ Please refer to the Surrey County Council website for more information. At the time of preparing this document, the lane rental scheme was still pending approval.

¹¹ Although this is a lower value traffic management measure, diversions are needed when full road closures are required, as such diversions are captured as a non-standard traffic management fee.

SES Water

Developer Services Charging Arrangements 2022/23



Water Mains	What the charge covers	Unit	Fee (£)
Phase connections ^C	Costs associated with undertaking work in different phases	per phase	412
Trial hole ^C	Cost associated with exploratory excavation to identify the location of apparatus prior to works commencing	per hole	315
Additional site visit ^{NC}	Where an additional site visit is required due to, e.g. changes required to the design	per meeting	99
Additional regulations inspection ^C or abortive visit fee ^C	Where an additional regulations inspection is required or where the customer cancels the inspection	per inspection	65
C = Contestable $NC = I$	Non-contestable All charges	are exclusive of VA	Τ

Table 5.4: Our fixed charges for laying new Water Mains

Type of pipe	Surface type	Unit	New mains connection charge Diameter:		narge
			63/90/ 125mm ^c	180/225/ 250mm ^c	315/ 355mm ^{NC}
PE pipe	Excavation by Others	£/metre	88	134	244
(Barrier Pipe not	Unmade Ground	£/metre	107	156	259
needed)	Highway verge	£/metre	112	161	269
	Flexible surface (footpath/ road/ carriageway)	£/metre	238	299	434
	Rigid surface/ carriageway	£/metre	262	323	454
PE Barrier	Excavation by Others	£/metre	121	136	170
Pipe	Unmade Ground		140	155	191
	Highway verge	£/metre	145	160	201
	Flexible surface (footpath/ road/ carriageway)	£/metre	271	297	366
Contestal	Rigid surface/ carriageway	£/metre	295	322	386

C = Contestable NC = Non-contestable All charges are exclusive of VAT



Table 5.5: Our fixed charges for new mains connections

Surface type/ external	Unit	New mains connection charge Diameter:			
diameter for PE pipes		63mm ^{NC}	90/125mm ^{NC}	180/225/ 250mm ^{NC}	315/ 355mm ^{NC}
Excavation by Others	£/connection	4,397	5,517	6,951	13,006
Unmade Ground	£/connection	4,397	5,517	6,951	13,006
Highway verge	£/connection	4,451	5,624	7,058	13,163
Flexible surface (footpath/ road/ carriageway)	£/connection	5,051	6,854	8,396	14,767
Rigid surface/ carriageway	£/connection	5,268	7,191	8,766	15,178
C = Contestable	NC = Non-co	ntestable	All charges a	re exclusive of VA	Τ

Table 5.7: Indicative (non-standard) Traffic Management Fees (excluded from our fixed charges)

Traffic management measure	Unit	Charge
Full road closure	£/day	2,500
Three way traffic lights (per week)	£/week	596
Four way traffic lights (per week)	£/week	666
Set out ¾ way lights	£/day	293
Lane rental	£/day	2,500 ¹²
Diversion ¹³	£/day	75

All charges are exclusive of VAT

 $^{^{\}rm 12}$ Please refer to the Surrey County Council website for more information.

¹³ Although this is a lower value traffic management measure, diversions are needed when full road closures are required, as such diversions are captured as a non-standard traffic management fee.



B.3. Self-lay development

Table 7.1: Our fixed charges for application and design of a new Service Connection

Who does the design?	Service Connections	What the charge covers	Unit	Fee (£)
Applicable charges where an SLP requests SES Water	Application Fee ^{NC}	Issue and review application form, and issue quotation	per application	48
to do the design	Design Fee ^C	Undertake network study and site survey	1-20 connections	30
			>20 connections	51
Applicable charges where an SLP does the design	Application Fee ^{NC}	Issue and review application form, and issue quotation	per application	48
	Design Checking Fee ^{NC}	Review of Accredited Third Party design	Flat fee	32
C = Contestable	NC = Non-contestable	All charges are exc	lusive of VAT	_

Table 7.2: Our fixed charges for the supply of water meter devices

Meter type		Unit	Fee (£)	
15mm meter ^{NC}		£/meter		61
15mm external boun	dary screw in meter ^{NC}	£/meter		20
20/25mm meter ^{NC}		£/meter		74
40mm meter ^{NC}		£/meter		160
50mm external boun	dary meter ^{NC}	£/meter		85
C = Contestable	NC = Non-contestable	е	All charges are exclusive of VAT	

Table 7.3: Our fixed charges for the supply of boundary boxes

Meter type		Unit	Fee (£)	
25mm MSM Cham Adjustable ^{NC}	ber & Lid Height	£/box		25
C = Contestable	NC = Non-contestable	9	All charges are exclusive of VAT	

Table 11.1: Our fixed charges for the supply of manifold boxes

Meter type		Unit	Fee (£)	
4 Port MSM Meter	Chamber ^{NC}	£/box		290
6 Port MSM Meter	Chamber ^{NC}	£/box		326
C = Contestable	NC = Non-con	testable	All charges are exclusive of VAT	



Table 7.5: Our fixed charges for application and design of a new Water Mains

Who does the design?	Service Connections	What the charge covers	Unit	Fee (£)
Applicable charges where an SLP requests SES Water	Application Fee ^{NC}	Issue and review application form, and issue quotation	per application	48
to do the design	Design Fee ^C	Undertake network study and site survey	1-500 properties	235
			>500 properties	280
Applicable charges where an SLP does the design	Application Fee ^{NC}	Issue and review application form, and issue quotation	per application	48
	Off-site design and onsite Design Checking Fee ^{NC}	Design for off-site mains connection and Design Checking produced by SLP	Flat fee	125
C = Contestable	NC = Non-contestable	All charges are e	exclusive of VAT	

B.4. Infrastructure Charge

Table 8.1: Our standard domestic property Infrastructure Charge

Infrastructure Charge	Unit	Fee (£)
Infrastructure Charge	£/connection	312

All charges are exclusive of VAT

B.5. Income Offset

Table 10.1: Our Income Offset

Income Offset	Unit	Fee (£)
Income Offset	£/connection	-247

All charges are exclusive of VAT



Appendix C Worked examples

The following worked examples have been developed in accordance with the worked examples of typical developments set out by Ofwat in their Information Notice IN 21/04 to provide examples of typical single connections, flats, medium and large developments and the associated charges that would accompany the work.

Please note that the diagrams included in the worked examples below are for illustrative purposes only. The diagrams are meant to make the worked examples more accessible to Developer Customers. As such, the diagrams are simplified drawings of what typical developments look like.



C.1. Scenario 1: Single connection to a house from an existing main

This worked example provides charges for a single connection to an existing Water Main of 90mm diameter polyethylene (PE).

Within construction costs, this includes:

- Service pipe installation;
- Boundary box fitting;
- Meter installation;
- · Excavation; and
- Reinstatement.

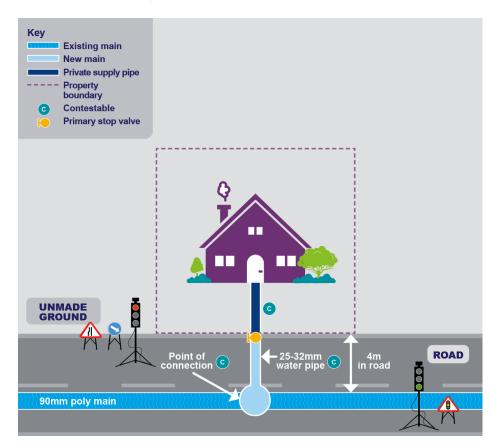
Pipework:

- 25 32mm diameter PE pipe
- 4m pipework in road

Traffic management assumes the road (Type 3-4) is 40mph, has two lanes and does not require a road closure or lane closure but includes two-way automated lights; *traffic management and council charges are already included in the construction charges (connection/pipework), as such no additional charges/TM are needed.*

The only payable council charges are for permitting.

All charges are exclusive of VAT.



Under our 2022/23 Charging Arrangements, the following fixed charges would apply:



Table A.1: Scenario 1: Single connection to a house from an existing main

Applicable charge?	Item	Unit	Qty	Rate (£)	Total charge (£)	Barrier Pipe rate	Barrier Pipe total charge (£)	Contestable? (Y/N)	Self-lay rate (£)	Self-lay total charge (£)
	Pre-construction charges									
Υ	Application Fee	per application	1	48	48	48	48	N	48	48
Υ	Administration fee	per application	1	170	170	170	170	Υ	NA	NA
Υ	Design Fee	per application	1	30	30	30	30	Υ	30	30
	Construction charges									
Υ	Connection	per connection	1	772	772	907	907	Υ	-	-
Υ	Pipework - road	per metre	2	94	188	98	196	Υ	_	-
N	Traffic management	per TM usage	NA	NA	NA	NA	NA	Υ	NA	NA
N	Meters	per connection	NA	NA	NA	NA	NA	Υ	NA	NA
	Other charges									
N	NA	NA	NA	NA	NA	NA	NA	NA	NA	NA
	Infrastructure Charges									
Υ	Infrastructure Charge	per property	1	312	312	312	312	N	312	312
	Income Offset									
Υ	Income Offset	per property	1	-247	-247	-247	-247	N	-247	- 247
	Totals				1,273		1,416			143

Page 60



C.2. Scenario 2: Single connection to block of flats from existing main

This worked example provides charges for a block of 10 flats to be connected to an existing Water Main of 90mm diameter PE.

Each flat is individually metered.

Within construction costs, this includes:

- Service pipe installation;
- Boundary box fitting;
- Meter installation;
- Excavation; and
- Reinstatement.

Pipework:

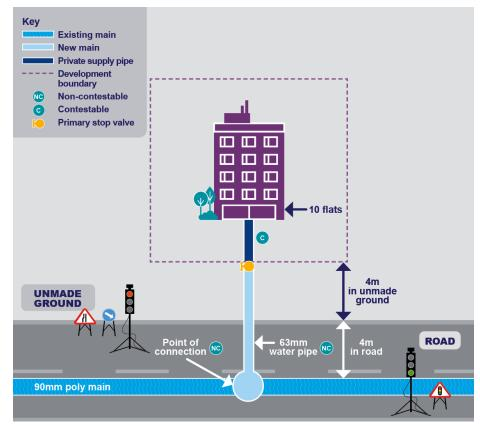
- 63mm diameter PE pipe
- 4m pipework in road, 4m pipework in Unmade Ground

Traffic management assumes the road (Type 3-4) is 40mph, has two lanes and does not require a road closure or lane closure but includes two-way automated lights; *traffic management and council charges are already included in the*

construction charges (connection/pipework), as such no additional charges/TM are needed.

The only payable council charges are for permitting. All charges are exclusive of VAT.

Under our 2022/23 Charging Arrangements, the following fixed charges would apply:



January 2022





Table A.2: Single connection to a block of flats from an existing main

Applicable charge?	ltem	Unit	Qty	Rate (£)	Total charge (£)	Barrier Pipe rate	Barrier Pipe total charge (£)	Contestable? (Y/N)	Self- lay rate (£)	Self-lay total charge (£)	NAV rate (£)	NAV total charge (£)
	Pre-construction charges											
Υ	Application Fee	per application	1	48	48	48	48	N	48	48	48	48
Υ	Administration fee	per application	10	170	1,700	170	1,700	Υ	-	-	-	-
Υ	Design Fee	per application	1	30	30	30	30	Υ	30	30	30	30
	Construction charges											
Υ	Connection	per connection	1	4,159	4,159	4,159	4,159	N	4,159	4,159	4,159	4,159
Υ	Pipework - unmade ground	per metre	4	63	252	89	356	Υ	-	-	-	-
Υ	Pipework - road	per metre	4	108	432	133	532	Υ	-	-	-	-
N	Traffic management	per TM usage	NA	NA	NA	NA	NA	Υ	NA	NA	NA	NA
Υ	Meters	per connection	10	61	610	61	610	Υ	-	-	-	-
	Other charges											
N	NA	NA	NA	NA	NA	NA	NA	NA	NA	NA	NA	NA
	Infrastructure Charges											
Υ	Infrastructure Charge	per property	10	312	3,120	312	3,120	N	312	3,120	312	3,120
	Income Offset											
Υ	Income Offset	per property	10	-247	-2,470	-247	-2,470	N	-247	-2,470	-247	-2,470
	Totals				7,881		8,085			4,887		4,887



C.3. Scenario 3: Medium housing development requiring new mains and communication pipes (excavation and reinstatement by others)

This worked example provided charges associated with the provision of new Water Mains and individual connections from them for each of 50 new houses.

This worked examples assumes excavation and reinstatement activities are completed by others, except for the excavation leading to the connection to the existing water main.

Within construction costs, this includes:

- Mains laying;
- Service pipe installation;
- Boundary box fitting; and
- Meter installation.

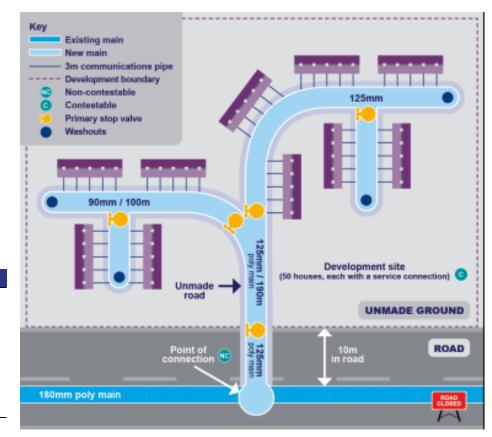
Technical specification (connection) Technical specification (mains)

Pipework (no excavation):

- Connection to Existing Main of 180mm diameter PE
- 3m pipework laying (per communication pipe)14

Pipework: Total length 300m, consisting of:

- 125mm diameter PE 10m road type 3-4 road (leading to the point of connection to an existing water main)
- 125mm diameter PE 190m
- 90mm diameter PE 100m



Design considerations:

¹⁴ In this worked example, SES Water would lay the Communication Pipe that would connect to the private supply pipe on the houseowner's property boundary.



- 180mm diameter existing main, serving 150 existing customers
- Three commissioning phases
- Three sample chlorination and connections footpath
- Four washouts Unmade Ground
- Five valves (1 x 150mm, 3 x 100mm, 1 x 80mm) Unmade Ground
- One trial hole Unmade Ground

Traffic management assumes the road (Type 3-4) is 50mph, has two lanes and requires a road closure and eight parking pay suspensions. Standard traffic management measures and council charges already included in the construction charges, but additional TM are needed (road closure and diversion) and are reflected in the table below.

Page 63

Any additional council charges for permitting have been included.

All charges are exclusive of VAT.



Table A.3: Medium housing development requiring new mains and communication pipe (excavation and reinstatement by others)

Applicable charge?	Item	Unit	Qty	Rate (£)	Total charge (£)	Barrier Pipe rate	Barrier Pipe total charge (£)	Contestable? (Y/N)	Self-lay rate (£)	Self-lay total charge (£)	NAV rate (£)	NAV total charge (£)
	Pre-construction charges - connection											
Y	Application Fee	per application	NA	NA	NA	NA	NA	N	NA	NA	NA	NA
Υ	Administration fee	per application	50	170	8,500	170	8,500	Υ	-	-	-	-
N	Design Fee	per application	NA	NA	NA	NA	NA	Υ	NA	NA	NA	NA
	Pre-construction charges - mains											
Y	Application Fee	per application	1	48	48	48	48	N	48	48	48	48
N	Administration fee	per application	NA	NA	NA	NA	NA	Υ	NA	NA	NA	NA
Υ	Design Fee	per application	1	235	235	235	235	Υ	235	235	235	235
	Construction charges - connection											
Υ	Service Connection	per connection	50	372	18,600	512	25,600	Υ	-	-	-	-
Υ	Pipework	per metre	50	43	2,150	47	2,350	Υ	-	-	-	-
N	Meter installation	per meter	NA	NA	NA	NA	NA	Υ	NA	NA	NA	NA
	Construction charges - mains											
Υ	Mains connection - 180mm PE	per connection	1	8,396	8,396	8,396	8,396	N	8,396	8,396	8,396	8,396
Υ	Pipework - 125mm PE type 3-4 road	per metre	10	238	2,380	271	2,710	N	238	2,380	238	2,380
Υ	Pipework - 125mm PE excavation by others	per metre	190	88	16,720	121	22,990	Υ	-	-	-	-



Applicable charge?	Item	Unit	Qty	Rate (£)	Total charge (£)	Barrier Pipe rate	Barrier Pipe total charge (£)	Contestable? (Y/N)	Self-lay rate (£)	Self-lay total charge (£)	NAV rate (£)	NAV total charge (£)
Y	Pipework - 90mm PE excavation by others	per metre	100	88	8,800	121	12,100	Υ	-	-	-	-
Υ	Traffic management - diversion	per item	5	75	375	75	375	Υ	-	-	-	-
Y	Traffic management - road closure	per item	1	2,500	2,500	2500	2,500	Υ	-	-	-	-
	Other charges											
Υ	Trial hole	per item	1	315	315	315	315	Υ	-	-	-	-
Υ	Phase connections	per item	3	412	1,236	412	1,236	Υ	-	-	-	-
	Infrastructure Charges											
Y	Infrastructure Charge	per property	50	312	15,600	312	15,600	N	312	15,600	312	15,600
	Income Offset											
Y	Income Offset	per property	50	-247	-12,350	-247	-12,350	N	-247	-12,350	-247	-12,350
	Totals				73,505		90,605			14,309		14,309



C.4. Scenario 4: Medium housing development requiring new mains and communication pipes (excavation and reinstatement by water company)

This worked example provided charges associated with the provision of new Water Mains and individual connections from them for each of 50 new houses.

This worked example assumes that the excavation and reinstatement activities are completed by the Water Company. However, should the developer appoint an SLP or NAV, this worked example assumes these (and other Contestable items) would be carried out by the SLP or NAV.

Within construction costs, this includes:

- Mains laying;
- Service pipe installation;
- Boundary box fitting;
- Meter installation;
- Excavation; and
- Reinstatement.

Technical specification (connection) Pipework (Unmade Ground): Connection to Existing Main of 180mm diameter PE 3m pipework (per communication pipe) 15 Technical specification (mains) Pipework: Total length 300m, consisting of: 125mm diameter PE – 10m in road (including connection to existing 180mm PE main)

Existing main 3m communications pipe Development boundary Non-contestable Contestable Primary stop valve Development site **UNMADE GROUND** ROAD 180mm poly main

¹⁵ In this worked example, SES Water would lay the Communication Pipe that would connect to the private supply pipe on the houseowner's property boundary.



Technical specification (connection)

Technical specification (mains)

- 125mm diameter PE 50m pipework in footpath
- 125mm diameter PE 140m pipework Unmade Ground
- 90mm diameter PE 100m pipework Unmade Ground

Design considerations:

- 180mm diameter existing main, serving 150 existing customers
- Three commissioning phases
- Three sample chlorination and connections footpath
- Four washouts Unmade Ground
- Five valves (1 x 150mm, 3 x 100mm, 1 x 80mm) Unmade Ground
- One trial hole Unmade Ground

Traffic management assumes the road (Type 3-4) is 50mph, has two lanes and requires a road closure and eight parking pay suspensions. Standard traffic management measures and council charges already included in the construction charges, but additional TM are needed (road closure and diversion) and are reflected in the table below.

Any additional council charges for permitting have been included.

All charges are exclusive of VAT.



Table A.4: Medium housing development requiring new mains and communication pipe (excavation and reinstatement by water company)

Applicable charge?	ltem	Unit	Qty	Rate (£)	Total charge (£)	Barrier Pipe rate	Barrier Pipe total charge (£)	Contestable? (Y/N)	Self- lay rate (£)	Self-lay total charge (£)	NAV rate (£)	NAV total charge (£)
	Pre-construction charges - connection											
Υ	Application Fee	per application	NA	NA	NA	NA	NA	N	NA	NA	NA	NA
Υ	Administration fee	per application	50	170	8,500	170	8,500	Υ	-	-	-	-
N	Design Fee	per application	NA	NA	NA	NA	NA	Υ	NA	NA	NA	NA
	Pre-construction charges - mains											
Y	Application Fee	per application	1	48	48	48	48	N	48	48	48	48
N	Administration fee	per application	NA	NA	NA	NA	NA	Υ	NA	NA	NA	NA
Υ	Design Fee	per application	1	235	235	235	235	Υ	235	235	235	235
	Construction charges - connection											
Y	Service Connection	per connection	50	383	19,150	524	26,200	Υ	-	-	-	-
Υ	Pipework	per metre	50	55	2,750	59	2,950	Υ	-	-	-	-
N	Meter installation	per meter	NA	NA	NA	NA	NA	Υ	NA	NA	NA	NA
	Construction charges – mains											
Y	Mains connection - 180mm PE	per connection	1	8,396	8,396	8,396	8,396	N	8,396	8,396	8,396	8,396
Υ	Pipework - 125mm PE road	per metre	10	238	2,380	271	2,710	N	238	2,380	238	2,380
Υ	Pipework - 125mm PE footpath	per metre	50	238	11,900	271	13,550	Υ	-	-	-	-



Applicable charge?	ltem	Unit	Qty	Rate (£)	Total charge (£)	Barrier Pipe rate	Barrier Pipe total charge (£)	Contestable? (Y/N)	Self- lay rate (£)	Self-lay total charge (£)	NAV rate (£)	NAV total charge (£)
Υ	Pipework - 125mm PE unmade ground	per metre	140	107	14,980	140	19,600	Υ	-	-	-	-
Υ	Pipework - 90mm PE unmade ground	per metre	100	107	10,700	140	14,000	Υ	-	-	-	-
Υ	Traffic management - diversion	per item	5	75	375	75	375	Υ	-	-	-	-
Υ	Traffic management - road closure	per item	1	2,500	2,500	2500	2,500	Υ	-	-	-	-
	Other charges											
Υ	Trial hole	per item	1	315	315	315	315	Υ	-	-	-	-
Υ	Phase connections	per item	3	412	1,236	412	1,236	Υ	-	-	-	-
	Infrastructure Charges											
Y	Infrastructure Charge	per property	50	312	15,600	312	15,600	N	312	15,600	312	15,600
	Income Offset											
Υ	Income Offset	per property	50	-247	-12,350	-247	-12,350	N	-247	-2,350	-247	-2,350
	Totals				86,715		103,865			14,309		14,309



C.5. Scenario 5: Large housing development requiring new mains and communication pipes (excavation and reinstatement by others)

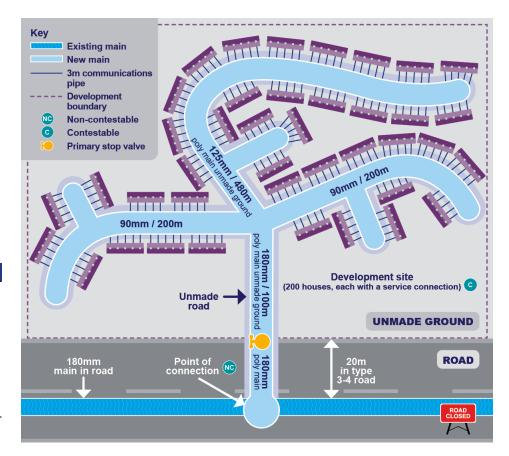
This worked example provided charges associated with the provision of new Water Mains and individual connections from them for each of 200 new houses.

This worked examples assumes excavation and reinstatement activities are completed by others, except for the excavation leading to the point of connection to the existing water main.

Within construction costs, this includes:

- Mains laying;
- Service pipe installation;
- · Boundary box fitting; and
- Meter installation.

Technical specification (connection)	Technical specification (mains)
Pipework (no excavation): Connection to Existing Main of 180mm diameter PE 3m pipework (per communication pipe) ¹⁶	Pipework: Total length 1000m, consisting of: 180mm diameter PE – 20m pipework in type3-4 road (leading to point of connection) 180mm diameter PE – 100m pipework 125mm diameter PE – 480m pipework



¹⁶ In this worked example, SES Water would lay the Communication Pipe that would connect to the private supply pipe on the houseowner's property boundary.



Technical specification (connection)

Technical specification (mains)

• 90mm diameter PE – 400m pipework

Design Considerations:

- 250mm diameter existing main, serving 150 existing customers
- Six commissioning phases
- Six sample chlorination and connections footpath
- Ten washouts Unmade Ground
- Eight valves (1 x 150mm, 5 x 100mm, 2 x 80mm) Unmade Ground¹⁷
- Two trial holes Unmade Ground

Traffic management assumes the road (Type 3-4) is 50mph, has two lanes and requires a road closure and eight parking pay suspensions. Standard traffic management measures and council charges already included in the construction charges, but additional TM are needed (road closure and diversion) and are reflected in the table below.

Any additional council charges for permitting have been included.

All charges are exclusive of VAT.

January 2022

¹⁷ Although not shown on the diagram, valves are included in the construction charges for mains.



Table A.5: Large housing development requiring new mains and communication pipe (excavation and reinstatement by others)

Applicable charge?	ltem	Unit	Qty	Rate (£)	Total charge (£)	Barrier Pipe rate	Barrier Pipe total charge (£)	Contestable? (Y/N)	Self- lay rate (£)	Self-lay total charge (£)	NAV rate (£)	NAV total charge (£)
	Pre-construction charges - connection											
Υ	Application Fee	per application	NA	NA	NA	NA	NA	N	NA	NA	NA	NA
Υ	Administration fee	per application	200	170	34,000	170	34,000	Υ	-	-	-	-
N	Design Fee	per application	NA	NA	NA	NA	NA	Υ	NA	NA	NA	NA
	Pre-construction charges - mains											
Y	Application Fee	per application	1	48	48	48	48	N	48	48	48	48
N	Administration fee	per application	NA	NA	NA	NA	NA	Υ	NA	NA	NA	NA
Υ	Design Fee	per application	1	235	235	235	235	Υ	235	235	235	235
	Construction charges - connection											
Y	Service Connection	per connection	200	372	74,400	512	102,400	Υ	-	-	-	-
Υ	Pipework	per metre	200	43	8,600	47	9,400	Υ	-	-	-	-
Υ	Meter installation	per meter	NA	NA	NA	NA	NA	Υ	NA	NA	NA	NA
	Construction charges – mains											
Υ	Mains connection - 180mm PE	per connection	1	8,396	8,396	8,396	8,396	N	8,396	8,396	8,396	8,396
Υ	Pipework - 180mm PE type 3-4 road	per metre	20	299	5,980	297	5,940	N	299	5,980	299	5,980



Applicable charge?	ltem	Unit	Qty	Rate (£)	Total charge (£)	Barrier Pipe rate	Barrier Pipe total charge (£)	Contestable? (Y/N)	Self- lay rate (£)	Self-lay total charge (£)	NAV rate (£)	NAV total charge (£)
Υ	Pipework - 180mm PE excavation by others	per metre	100	134	13,400	136	13,600	Υ	-	-	-	-
Υ	Pipework - 125mm PE excavation by others	per metre	480	88	42,240	121	58,080	Υ	-	-	-	-
Υ	Pipework - 90mm PE excavation by others	per metre	400	88	35,200	121	48,400	Υ	-	-	-	-
Υ	Traffic management - diversion	per item	10	75	750	75	750	Υ	-	-	-	-
Υ	Traffic management - road closure	per item	1	2,500	2,500	2,500	2,500	Υ	-	-	-	-
	Other charges											
Υ	Trial hole	per item	2	315	630	315	630	Υ	-	-	-	-
Υ	Phase connections	per item	6	412	2,472	412	2,472	Υ	-	-	-	-
	Infrastructure Charges											
Υ	Infrastructure Charge	per property	200	312	62,400	312	62,400	N	312	62,400	312	62,400
	Income Offset											
Υ	Income Offset	per property	200	-247	-49,400	-247	-49,400	N	-247	-49,400	-247	-49,400
	Totals				241,851		299,851			27,659		27,659



C.6. Scenario 6: Large housing development requiring new mains and communication pipes (excavation and reinstatement by water company)

This worked example provided charges associated with the provision of new Water Mains and individual connections from them for each of 200 new houses.

This worked example assumes that the excavation and reinstatement activities are carried out by the Water Company, however, should the developer appoint an SLP or NAV, this worked example assumes these (and other Contestable items) would be carried out by the SLP or NAV.

Within construction costs, this includes:

- Service pipe installation;
- Boundary box fitting;
- Meter installation;
- · Excavation; and
- · Reinstatement.

Technical specification (connection)

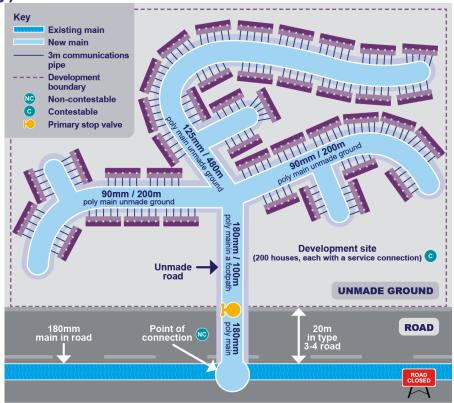
Pipework (Unmade Ground):

- Connection to Existing Main of 180mm diameter PE
- 3m pipework (per communication pipe)¹⁸

Technical specification (mains)

Pipework: Total length 1000m, consisting of:

 180mm diameter PE – 20m pipework in type3-4 road (leading to point of connection)



¹⁸ In this worked example, SES Water would lay the Communication Pipe that would connect to the private supply pipe on the houseowner's property boundary.



Technical specification (connection)

Technical specification (mains)

- 180mm diameter PE 100m pipework in footpath
- 125mm diameter PE 480m pipework in Unmade Ground
- 90mm diameter PE 400m pipework in Unmade Ground

Design Considerations:

- 250mm diameter existing main, serving 150 existing customers
- Six commissioning phases
- Six sample chlorination and connections Footpath
- Ten washouts Unmade Ground
- Eight valves (1 x 150mm, 5 x 100mm, 2 x 80mm) Unmade Ground¹⁹
- Two trial holes Unmade Ground

Traffic management assumes the road (Type 3-4) is 50mph, has two lanes and requires a road closure and eight parking pay suspensions. Standard traffic management measures and council charges already included in the construction charges, but additional TM are needed (road closure and diversion) and are reflected in the table below.

Any additional council charges for permitting have been included.

All charges are exclusive of VAT.

¹⁹ Although not shown on the diagram, valves are included in the construction charges for mains.



Table A.6: Large housing development requiring new mains and communication pipe (excavation and reinstatement by water company)

Applicable charge?	Item	Unit	Qty	Rate (£)	Total charge (£)	Barrier Pipe rate	Barrier Pipe total charge (£)	Contestable? (Y/N)	Self- lay rate (£)	Self-lay total charge (£)	NAV rate (£)	NAV total charge (£)
	Pre-construction charges - connection											
Υ	Application Fee	per application	NA	NA	NA	NA	NA	N	NA	NA	NA	NA
Υ	Administration fee	per application	200	170	34,000	170	34,000	Υ	-	-	-	-
N	Design Fee	per application	NA	NA	NA	NA	NA	Υ	NA	NA	NA	NA
	Pre-construction charges - mains											
Υ	Application Fee	per application	1	48	48	48	48	N	48	48	48	48
N	Administration fee	per application	NA	NA	NA	NA	NA	Υ	NA	NA	NA	NA
Υ	Design Fee	per application	1	235	235	235	235	Υ	235	235	235	235
	Construction charges - connection											
Υ	Service Connection	per connection	200	383	76,600	524	104,800	Υ	-	-	-	-
Υ	Pipework	per metre	200	55	11,000	59	11,800	Υ	-	-	-	-
N	Meter installation	per meter	NA	NA	NA	NA	NA	Υ	NA	NA	NA	NA
	Construction charges – mains											
Υ	Mains connection - 180mm PE	per connection	1	8,396	8,396	8,396	8,396	N	8,396	8,396	8,396	8,396
Υ	Pipework - 180mm PE type 3-4 road	per metre	20	299	5,980	297	5,940	N	299	5,980	299	5,980
Υ	Pipework - 180mm PE footpath	per metre	100	299	29,900	297	29,700	Υ	-	-	-	-



Applicable charge?	ltem	Unit	Qty	Rate (£)	Total charge (£)	Barrier Pipe rate	Barrier Pipe total charge (£)	Contestable? (Y/N)	Self- lay rate (£)	Self-lay total charge (£)	NAV rate (£)	NAV total charge (£)
Υ	Pipework - 125mm PE unmade ground	per metre	480	107	51,360	140	67,200	Υ	-	-	-	-
Υ	Pipework - 90mm PE unmade ground	per metre	400	107	42,800	140	56,000	Υ	-	-	-	-
Υ	Traffic management - diversion	per item	10	75	750	75	750	Υ	-	-	-	-
Υ	Traffic management - road closure	per item	1	2,500	2,500	2500	2,500	Υ	-	-	-	-
	Other charges											
Υ	Trial hole	per item	2	315	630	315	630	Υ	-	-	-	-
Υ	Phase connections	per item	6	412	2,472	412	2,472	Υ	-	-	-	-
	Infrastructure Charges		0									
Υ	Infrastructure Charge	per property	200	312	62,400	312	62,400	N	312	62,400	312	62,400
	Income Offset			•							•	
Υ	Income Offset	per property	200	-247	-49,400	-247	-49,400	N	-247	-49,400	-247	-49,400
	Totals				279,671		337,471			27,659		27,659



Appendix D Statement of significant changes

This Statement of Significant Changes for the 2022/23 Developer Services Charging Arrangements has been prepared in accordance with:

- Ofwat Information Notice <u>IN 21/04 Expectations</u>, <u>assurance and information</u> requirements for water company charges for 2022-23;
- Common Terms and Worked Examples English New Connection Rules Effective from April 2022; and
- Charging Rules for New Connection Services (English Undertakers) Effective from April 2022

Where the 2022/23 charges for typical developments exceed 10%²⁰ compared to the 2021/22 worked examples, we explain why and whether a handling strategy has been implemented to communicate the changes and the reasons behind these changes. The 10% threshold – introduced by Ofwat in 2019 as an information requirement to support bill stability and predictability for new connection services – applies to the total fee a customer would incur for a new Service Connection or new Water Mains as opposed to the itemised components that form part of the total customer bill.

In the sub-section below, we explain and confirm:

- the impacts on typical developments as a result of the changes we made to our charges for 2022/23, as per Ofwat's worked examples;
- where relevant, the handling strategies we have developed to manage the impact of the increase; and
- our Board approval of the year-on-year changes to charges for typical developments and the proposed handling strategies, where applicable.

There are four significant items which impact our 2023/23 charges:

- **Contractor costs** input cost inflation has resulted in higher unit rates from our contractor under the terms of our long-term contract.
- Mains connections and mains laying we have revisited some modelling assumptions to further improve cost-reflectivity of our charges and capture learnings from our 2021/22 charges, which were subject to a major overhaul last year.
- Income Offset our methodology has remained the same, but due to the underlying assumptions driving the calculations, the Income Offset per connection is lower compared to 2021/22 resulting in a higher net infrastructure charge for 2022/23 compared to 2021/22.

²⁰ Ofwat defines a 'significant' bill increase is an increase of more than 10% for a typical development, i.e. Ofwat's worked examples.



Overheads – to further improve cost-reflectivity, we have included greater overheads
costs into DS, reflecting more accurately within SES Water the services that are
provided to support DS activities, including improvements to customer experience.²¹

In addition to the significant items described above, the composition of the common industry worked examples set by Ofwat has changed. For 2022/23 Ofwat modified some of its worked examples compared to 2021/22. There is now additional guidance in terms of the items that should be included in the worked examples, e.g. number of valves, number of commissioning phases, number of trial holes, lane road closures, parking bay suspensions, etc.

In light of this additional guidance, we reviewed how our typical worked examples were designed and the underlying assumptions contained in our charges. This review, along with our experience of using our 2021/22 fixed charges, revealed that our 2021/22 worked examples were based on designs that, although valid in theory, would be more complex in practice.

We are supportive of these changes as this additional guidance results in worked examples that are closer to actual developments. As a result, however, the year-on-year comparison of the 2022/23 worked examples to the 2021/22 worked examples is not entirely on a like for like basis: it shows a higher increase than if the same assumptions been considered in the 2021/22 worked examples. Nevertheless, for transparency we calculate our year-on-year changes based on the reported fixed charges for 2021/22 and 2022/23 (rather than recalculating the 2021/22 worked examples on a more consistent basis).

For 2022/23, the combination of significant items and the additional guidance provided by Ofwat in terms of the composition of the worked examples, as described above, has had a significant increase on typical bills for Scenarios 2, 3, 4, 5 and 6.

The combined impact of these items on customer bills is as follows:

Table 11.2: Summary of year-on-year changes

Typical developments	2021/22 charges PE pipe (£)	2022/23 charges PE pipe (£)	Change (%)
Scenario 1 – single connection	1,177	1,273	8.2%
Scenario 2 – bulk supply connection to block of 10 flats	6,003	7,881	31.3%
Scenario 3 – Medium housing development (exc. & reinstatement by others)	54,788	73,505	34.2%
Scenario 4 – Medium housing development (exc. & reinstatement by water company)	70,918	86,715	22.3%
Scenario 5 – Large housing development (exc. & reinstatement by others)	179,330	241,851	34.9%

²¹ Note that we have not changed our methodology to allocate overheads to our various DS charges.





Typical developments	2021/22 charges PE pipe (£)	2022/23 charges PE pipe (£)	Change (%)
Scenario 6 – Large housing development (exc. & reinstatement by water company)	226,790	279,671	23.3%

Restating the 2021/22 worked examples to reflect the same assumptions as the 2022/23 worked examples would have resulted in a smaller overall year-on-year change than those shown above for Scenarios 2, 3, 4, 5 and 6.

It is also important to note that there have been some cost efficiencies captured into the 2022/23 charges. For example, we have brought in-house the role of the surveyor resulting in a significant cost decrease on design fees across Service Connections and mains connections.

Overall, the 2022/23 charges are higher than the 2021/22 charges. However, SES Water believes that the 2022/23 charges are more reflective of actual costs incurred for new connections and align better with how actual developments in SES Water's region would be designed and built.

To ensure customers understand why our charges have gone up, our handling strategy, approved by the Board, is to write to individual DS customers and Developer Customers to explain the changes ahead of Charging Year 2022/23.

In the sub-sections below, we present our year-on-year comparison of charges for the typical developments²² (PE pipe) that exceed the 10% threshold for year-on-year change.

²² Not restating the 2021/22 worked examples



D.1. Scenario 1: Single connection to a house from an existing main

			2021	-22	2022	-23
Item	Unit	Qty	Rate (£)	Total charge (£)	Rate (£)	Total charge (£)
Pre-construction charges						
Application Fee	per application	1	55	55	48	48
Administration fee	per application	1	-	-	170	170
Design Fee	per application	1	127	127	30	30
Construction charges						
Connection	per connection	1	811	811	772	772
Pipework - road	per metre	2	91	182	94	188
Traffic management	per TM usage	NA	NA	NA	NA	NA
Meters	per connection	NA	NA	NA	NA	NA
Other charges						
NA	NA	NA	NA	NA	NA	NA
Infrastructure Charges						
Infrastructure Charge	per property	1	417	417	312	312
Income Offset						
Income Offset	per property	1	-415	-415	-247	-247
Totals				1,177		1,273
Year-on-year change						8.2%



D.2. Scenario 2: Single connection to block of flats from existing main

			2021	-22	2022	-23
Item	Unit	Qty	Rate (£)	Total charge (£)	Rate (£)	Total charge (£)
Pre-construction charges						
Application Fee	per application	1	55	55	48	48
Administration fee	per application	10	-	-	170	1,700
Design Fee	per application	1	341	341	30	30
Construction charges						
Connection	per connection	1	3,873	3,873	4,159	4,159
Pipework - unmade ground	per metre	4	94	376	63	252
Pipework - road	per metre	4	202	808	108	432
Traffic management	per TM usage	NA	NA	NA	NA	NA
Meters	per connection	10	53	530	61	610
Other charges						
NA	NA	NA	NA	NA	NA	NA
Infrastructure Charges						
Infrastructure Charge	per property	10	417	4,170	312	3,120
Income Offset						
Income Offset	per property	10	-415	-4,150	-247	-2,470
Totals				6,003		7,881
Year-on-year change						31.3%



D.3. Scenario 3: Medium housing development requiring new mains and communication pipes (excavation and reinstatement by others)

			2021-2	22	2022	2-23
Item	Unit	Qty	Rate (£)	Γotal charge (£)	Rate (£)	Total charge (£)
Pre-construction charges - connection						
Application Fee	per application	NA	-	-	NA	NA
Administration fee	per application	50	-	-	170	8,500
Design Fee	per application	NA	-	-	NA	NA
Pre-construction charges - mains						
Application Fee	per application	1	55	55	48	48
Administration fee	per application	NA	-	-	NA	NA
Design Fee	per application	1	341	341	235	235
Construction charges - connection						
Service Connection	per connection	50	455	22,750	372	18,600
Pipework	per metre	50	54	2,700	43	2,150
Meter installation	per meter	NA	-	-	NA	NA
Construction charges – mains						
Mains connection - 180mm PE	per connection	1	6,370	6,370	8,396	8,396
Pipework - 125mm PE type 3-4 road	per metre	10	202	2,020	238	2,380
Pipework - 125mm PE excavation by others	per metre	190	57	10,830	88	16,720
Pipework - 90mm PE excavation by others	per metre	100	57	5,700	88	8,800
Traffic management - diversion	per item	5	-	-	75	375
Traffic management - road closure	per item	1	2,500	2,500	2,500	2,500
Other charges						
Trial hole	per item	1	300	300	315	315





Phase connections	per item	3	374	1,122	412	1236
Infrastructure Charges						
Infrastructure Charge	per property	50	417	20,850	312	15,600
Income Offset						
Income Offset	per property	50	-415	-20,750	-247	-12,350
Totals				54,788		73,505
Year-on-year change						34.2%

D.4. Scenario 4: Medium housing development requiring new mains and communication pipes (excavation and reinstatement by water company)

			2021	-22	2022	2-23
Item	Unit	Qty	Rate (£)	Total charge (£)	Rate (£)	Total charge (£)
Pre-construction charges - connection						
Application Fee	per application	NA	-	-	NA	NA
Administration fee	per application	50	-	-	170	8,500
Design Fee	per application	NA	-	-	NA	NA
Pre-construction charges - mains						
Application Fee	per application	1	55	55	48	48
Administration fee	per application	NA	-	-	NA	NA
Design Fee	per application	1	341	341	235	235
Construction charges - connection						
Service Connection	per connection	50	455	22,750	383	19,150
Pipework	per metre	50	54	2,700	55	2,750

SES Water

Developer Services Charging Arrangements 2022/23



Meter installation	per meter	NA	-	-	NA	NA
Construction charges – mains						
Mains connection - 180mm PE	per connection	1	6,370	6,370	8,396	8,396
Pipework - 125mm PE road	per metre	10	202	2,020	238	2,380
Pipework - 125mm PE footpath	per metre	50	202	10,100	238	11,900
Pipework - 125mm PE unmade ground	per metre	140	94	13,160	107	14,980
Pipework - 90mm PE unmade ground	per metre	100	94	9,400	107	10,700
Traffic management -diversion	per item	5	-	-	75	375
Traffic management - road closure	per item	1	2,500	2,500	2,500	2,500
Other charges						
Trial hole	per item	1	300	300	315	315
Phase connections	per item	3	374	1,122	412	1,236
Infrastructure Charges						
Infrastructure Charge	per property	50	417	20,850	312	15,600
Income Offset						
Income Offset	per property	50	-415	-20,750	-247	-12,350
Totals				70,918		86,715
Year-on-year change						22.3%



D.5. Scenario 5: Large housing development requiring new mains and communication pipes (excavation and reinstatement by others)

Item	Unit	Qty	2021-22		2022-23	
			Rate (£)	Total charge (£)	Rate (£)	Total charge (£)
Pre-construction charges - connection						
Application Fee	per application	NA	-	-	NA	NA
Administration fee	per application	200	-	-	170	34,000
Design Fee	per application	NA	-	_	NA	NA
Pre-construction charges - mains						
Application Fee	per application	1	55	55	48	48
Administration fee	per application	NA	-	-	NA	NA
Design Fee	per application	1	341	341	235	235
Construction charges - connection						
Service Connection	per connection	200	455	91,000	372	74,400
Pipework	per metre	200	54	10,800	43	8,600
Meter installation	per meter	NA	-	-	NA	NA
Construction charges – mains						
Mains connection - 180mm PE	per connection	1	6,370	6,370	8,396	8,396
Pipework - 180mm PE type 3-4 road	per metre	20	248	4,960	299	5,980
Pipework - 180mm PE excavation by others	per metre	100	99	9,900	134	13,400
Pipework - 125mm PE excavation by others	per metre	480	57	27,360	88	42,240
Pipework - 90mm PE excavation by others	per metre	400	57	22,800	88	35,200
Traffic management - diversion	per item	10	-	-	75	750
Traffic management - road closure	per item	1	2,500	2,500	2,500	2,500





Other charges						
Trial hole	per item	2	300	600	315	630
Phase connections	per item	6	374	2,244	412	2,472
Infrastructure Charges						
Infrastructure Charge	per property	200	417	83,400	312	62,400
Income Offset						
Income Offset	per property	200	-415	-83,000	-247	-49,400
Totals				179,330		241,851
Year-on-year change						34.9%

D.6. Scenario 6: Scenario 6: Large housing development requiring new mains and communication pipes (excavation and reinstatement by water company)

			2021-22		2022-23	
Item	Unit	Qty	Rate (£)	Total charge (£)	Rate (£)	Total charge (£)
Pre-construction charges - connection						
Application Fee	per application	NA	-	-	NA	NA
Administration fee	per application	200	-	-	170	34,000
Design Fee	per application	NA	-	-	NA	NA
Pre-construction charges - mains						
Application Fee	per application	1	55	55	48	48
Administration fee	per application	NA	-	-	NA	NA
Design Fee	per application	1	341	341	235	235
Construction charges - connection						

SES Water

Developer Services Charging Arrangements 2022/23



Service Connection	per connection	200	455	91,000	383	76,600
Pipework	per metre	200	54	10,800	55	11,000
Meter installation	per meter	NA	-	-	NA	NA
Construction charges – mains						
Mains connection - 180mm PE	per connection	1	6,370	6,370	8,396	8,396
Pipework - 180mm PE type 3-4 road	per metre	20	248	4,960	299	5,980
Pipework - 180mm PE footpath	per metre	100	248	24,800	299	29,900
Pipework - 125mm PE unmade ground	per metre	480	94	45,120	107	51,360
Pipework - 90mm PE unmade ground	per metre	400	94	37,600	107	42,800
Traffic management - diversion	per item	10	-	-	75	750
Traffic management - road closure	per item	1	2,500	2,500	2,500	2,500
Other charges						
Trial hole	per item	2	300	600	315	630
Phase connections	per item	6	374	2,244	412	2,472
Infrastructure Charges						
Infrastructure Charge	per property	200	417	83,400	312	62,400
Income Offset						
Income Offset	per property	200	-415	-83,000	-247	- 49,400
Totals				226,790		279,671
Year-on-year change						23.3%